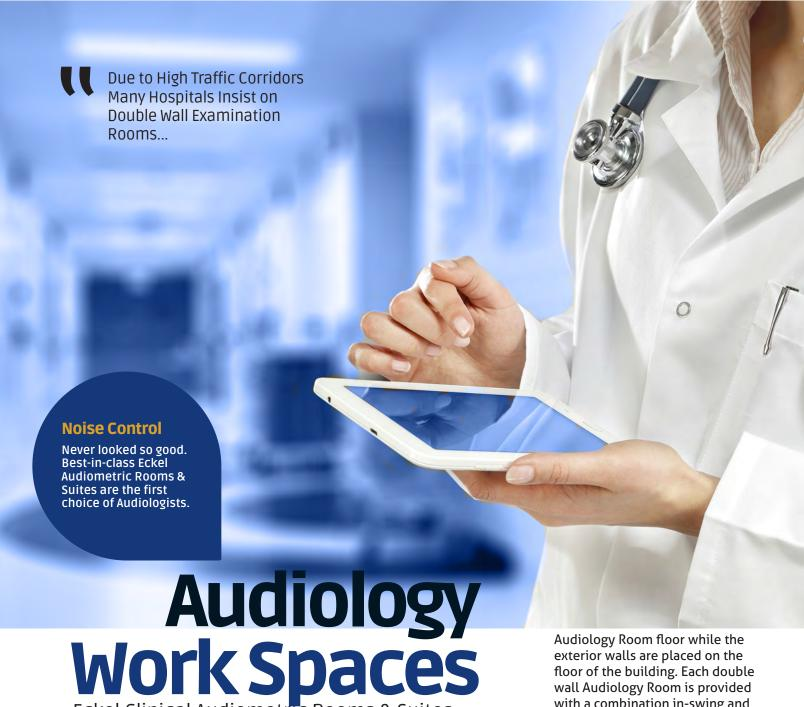




# **Audiology Rooms**

Toll-free 1-800-563-3574 | International +1-613-543-2967 | www.audiologyrooms.com ISO 9001:2015 and ISO 14001:2015



Eckel Clinical Audiometric Rooms & Suites Your Practice Reflects Your Standard of Patient Care

#### **Single Wall Rooms CL10/ HL10 Series**

Ideal for industry and private clinics. The smaller models have an inlet silencer in the rear wall and an exhaust silencer integrated in the ceiling. In the larger models, both silencers are in the ceiling panels. All models have a clinical jack panel for greater versatility. The wall panels are mounted on the audiology room floor which in turn rests on "air cushion" vibration isolator rails. Ideal for sound field measurements, brain stem audiometry, hearing aid evaluation.

#### **Double Wall Rooms** C20 / H20 Series

Features higher noise reduction characteristics which are a must in areas where the ambient noise levels are excessively high. The interior wall panels are mounted on the

floor of the building. Each double wall Audiology Room is provided with a combination in-swing and out-swing, flush sill, magnetic seal doors. Suitable for clinical and research applications

#### Single Wall Suite

Two single wall examination rooms can be united to form an audiology suite. The noise reduction characteristics correspond to the attenuation of a single wall room. However, the attenuation of one room with regards to the other resembles the attenuation characteristics of a double wall.

# Clinical Audiology Rooms & Suites

The audiology suites are equipped with a wide 762mm (30") window as are the majority of our rooms. This offers a particular advantage when testing young children, so they can see their parents during testing. These suites are ideal for applications requiring strict acoustic control in both test and control environments.

#### Single Wall Control **Double Wall Exam Rooms**

Many hospitals insist on this suite. The double wall examination room assures maximum patient cooperation while the single wall control room permits live voice speech testing without any interference from outside noise. The control room has a single door and the examination room has a double door system. These audiometric suites are available with or without a floor in the control room.

#### Wall & Ceiling Construction

Wall panels are 4" (100mm) and fabricated of galvanized solid steel outer surface and perforated steel inner surface. Ceiling panels include an integrated silenced ventilation system and 6" (150mm) thick with galvanized solid steel outer surface and perforated steel inner surface. Acoustic insulation is dependent on panels and designed to provide independently tested transmission loss of selected panel system (C or CL).

#### **Isolated Floor Construction**

Floor panels are available in 2", 3" and 4" (50.8mm, 76.2mm, 101.6mm) thick fabricated from galvanized steel outer and inner (walking) surfaces. The floor panels are supplied with heavy duty framing members and inner surface to support consistent use and accommodation for clients requiring wheelchair accessibility. Acoustic insulation is consistent with that of the wall and ceiling panels. All floors are installed on isolation mounts to protect against structure borne noise sources. Overall step up height is approximately 7" (175mm) from outside.

#### **Doors**

Standard door clear openings are 32" (810mm) W x 73 3/4" (960mm) H. The doors are designed to provide similar acoustic performance as the walls and to sit flush when installed. Hardware consists of chrome plated hinges with a cam rise mechanism to ensure both proper seating of the door and ease of closing. A 1" (25mm) door pull handle is used, assuring ease of operation and ADA compliance. Door windows from small to full size are available as an option. Alternate door sizes can be accommodated.

#### **Observation Window**

Observation windows are provided, typical nominal size 24" (610mm) W x 30" (750mm) H, fabricated from two layers of laminated safety glass set in an extruded PVC window frame. Alternate sizes are available to suit specific needs.

#### **Jack Panels**

Jack panels are installed on all (Jack Panels continued) rooms and suites both single and double wall. Standard jack pan-

els are supplied with twelve .25" (6.3mm) phone jacks, two USB connections and one 1" (25mm) diameter pass-thru. Non-standard configurations are available to suit unique or specific jack requirements.

#### **CSA Approved Electrical –** C22.2 601.1 Medical Equipment

All rooms are supplied with CSA approved, pre-wired 120 volts recessed internal electrical, including internal and external facing recessed hospital grade duplex receptacles. Power is supplied via a power cord connected to the customer's 120 volts source or may be hard wired upon request. Country specific electric and cord configurations are available for international customers (240v option also available).

#### **Ceiling Integrated Silencer Systems**

The integrated silenced ventilation system consists of factory installed extract air fans and a passive intake air flow. The fans are quiet, low power consumption, fans. For customers wanting to connect to their existing HVAC system optional vent collars are available.

#### **Paint Finish**

Rooms supplied in a polyurethane enamel low gloss paint finish in Eckel White, Beige, or Warm Grey. Custom color matching and fabric finishes are available on request.



#### CL 11 - 13 / HL 11 - 13 Single Wall **Audiology Rooms**

#### Optional Features:

HVAC Collars (1 set) Single Wall Rooms (Includes Internal Utility Box For Thermostat by Others ) 20" BY 60" (508mm x 1524mm) Window in Door Upgrade TO 36" Clear Opening Door Sprinkler Access Hole

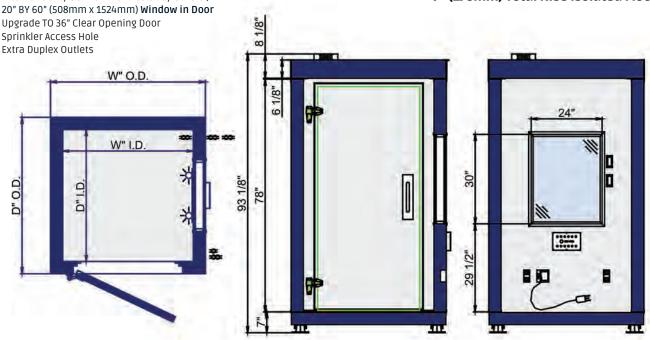
#### Cam-Lock & H Batten

All rooms and suites are available in Cam-Lock or H Batten configurations.

#### **Economical**

An affordable selection of audio rooms and suites are ideal for many locations.

#### 7" (178mm) Total Rise Isolated Floor



Model	Outside Dimensions	Inside Dimensions	Floor Area	<b>Weight</b>
	Width (W) x Depth (D) x Height (H)	Width (W) x Depth (D) x Height (H)	sq ft / sq m	lb kg
CL-11 / HL-11	4'4" x 3'5" x 7'9"	3'8" x 2'9" x 6'6"	14.00 sq ft	1102 lb
	1321mm x 1041mm x 2362mm	1118mm x 838mm x 1981mm	1.30 sq m	500 kg
CL-11A / HL-11A	4'4" x 4'4" x 7'9"	3'8" x 3'8" x 6'6"	18.75 sq ft	1276 lb
	1321mm x 1321mm x 2362mm	1118mm x 1118mm x 1981mm	1.74 sq m	579 kg
CL-12 / HL-12	5'3" x 4'4" x 7'9"	4'7" x 3'8" x 6'6"	22.73 sq ft	1451 lb
	1600mm x 1321mm x 2362mm	1397mm x 1118mm x 1981mm	2.11 sq m	658 kg
CL-12B / HL-12B	6'2" x 4'4" x 7'9"	5'6" x 3'8" x 6'6"	26.72 sq ft	1625 lb
	1880mm x 1321mm x 2362mm	1676mm x 1118mm x 1981mm	2.48 sq m	737 kg
CL-13 / HL-13	6'2" x 5'3" x 7'9"	5'6" x 4'7" x 6'6"	32.38 sq ft	1836 lb
	1880mm x 1600mm x 2362mm	1676mm x 1397mm x 1981mm	3.01 sq m	833 kg

Eckel's CL Series of audiology rooms are ideal for medium noise, high traffic areas.

#### **Standard Features**

- 4" (100mm) Cam-Lock Panel System
- 4" (100mm) Flush Mount
- H-Batten System ▶ 32" W x 73 ¾" H (813mm x 1873mm) Clear Open-
- ing Door ▶ 24" (610mm) W x 762mm (30")H Double Glazed Window
- Built in Attenuated Ventilation System
- Separaté Switches for Internal Light and Fan with Speed Controllers
- Vibration Isolators
- Color: Standard Eckel White, Beige, Warm Grey (additional colors available on request)
- Fully Demountable
- Supplied Flat Pack (easily installed onsite)
- ▶ Wide Range of Models
- Low profile options are available for all models
- ▶ Jack Panel is complete with 12 x ¼" Phone Jacks, 2 USB, and a 1"
- (25mm) pass-through ▶ Pre-wired Plug and Play **Electrics**



#### **Eckel H Batten**

In addition to Cam-Lock Systems, available options include the industry leading Eckel H Batten Panel Connection System with a unique offset panel edge design to fully engage top and bottom trims, creating acoustically sealed enclosures.



	OCTAVE BAND FREQUENCY (HZ)							
ROOM MODEL	125	250	500	1K	2K	4K	NIC	
		NOISE REDUCTION (dB)						
CL SINGLE WALL	19	30	39	50	58	59	41	
C SINGLE WALL STANDARD	24	32	44	53	58	61	45	
C SINGLE WALL ADVANCED	31	44	57	63	68	67	51	
H SINGLE WALL	28	36	46	53	58	62	49	

**CL 12A - 17 / HL 12A - 17** Single Wall **Audiology Rooms** 

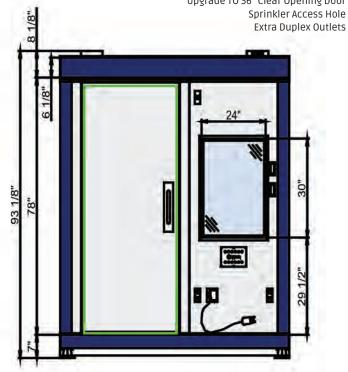
#### Cam-Lock & H Batten

All rooms and suites are available in Cam-Lock or H Batten configurations.

#### **Optional Features**

HVAC Collars (1 set) Single Wall Rooms (Includes Internal Utility Box For Thermostat by Others ) 20" BY 60" (508mm x 1524mm) Window in Door Upgrade TO 36" Clear Opening Door

7" (178mm) Total Rise Isolated Floor W" O.D. W" I.D. D. O.D.



Model	Outside Dimensions	Inside Dimensions	Floor Area	Weight
	Width (W) x Depth (D) x Height (H)	Width (W) x Depth (D) x Height (H)	sq ft / sq m	lb / kg
CL-12A / HL-12A	7'1" x 4'4" x 7'9"	6′5″ x 3′8″ x 6′6″	30.67 sq ft	1799 lb
	2159mm x 1321mm x 2362mm	1956mm x 1118mm x 1981mm	2.85 sq m	816 kg
CL-14 / HL-14	7'1" x 6'2" x 7'9"	6'5" x 5'6" x 6'6"	43.48 sq ft	2249 lb
	2159mm x 1880mm x 2362mm	1956mm x 1676mm x 1981mm	4.04 sq m	1020 kg
CL-14A / HL-14A	7'1" x 7'1" x 7'9"	6′5″ x 6′5″ x 6′6″	50.17 sq ft	2473 lb
	2159mm x 2159mm x 2362mm	1956mm x 1956mm x 1981mm	4.66 sq m	1122 kg
CL-15 / HL-15	7'1" x 8'0" x 7'9"	6′5″ x 7′4″ x 6′6″	56.66 sq ft	2698 lb
	2159mm x 2438mm x 2362mm	1956mm x 2235mm x 1981mm	5.26 sq m	1224 kg
CL-15A / HL-15A	8'0" x 8'0" x 7'9"	7'4" x 7'4" x 6'6"	64.00 sq ft	2939 lb
	2438mm x 2438mm x 2362mm	2235mm x 2235mm x 1981mm	5.95 sq m	1333 kg
CL-16 / HL-16	8'11" x 8'0" x 7'9"	8′3″ x 7′4″ x 6′6″	71.73 sq ft	3182 lb
	2718mm x 2438mm x 2362mm	2515mm x 2235mm x 1981mm	6.66 sq m	1443 kg
CL-17 / HL-17	9'10" x 8'11" x 7'9"	9'2" x 8'3" x 6'6"	87.68 sq ft	3699 lb
	2997mm x 2718mm x 2362mm	2794mm x 2515mm x 1981mm	8.15 sq m	1678 kg

Eckel's high quality audiology rooms are specially engineered to provide outstanding acoustic performance in a very attractive package.



### Standard Features

- Outstanding Noise Control
- Isolated from Structure **Borne Noise**
- ▶ 32" W x 73 ¾" H (813mm x 1873mm) Clear Opening Door
- ► 24" x 30" (609.6mm x 762mm) Glazed Glass Window Set in a Polycarbonate
- Excellent Visibility
- Universal Jack Panel
- Silenced Ventilation
- Lighting Fixtures
- High Density Carpeting
- ► Easy Install, Take Down, and Moving ► Acoustical Rubber Seals
- Universal Door System (Left Side/Right Side Hinges)
- Colour: Standard Eckel White, Beige, Warm Grey (additional colours available on request)
- Versatile range of diagnostic measurement
- Comfortable and Accessible
- Jack Panel is complete with 12 x ¼" Phone Jacks, 2 USB, and a 1" (25mm) passthrough
- Plug and Play **Electrical**



			OCTAVE B	AND FREQUE	ENCY (HZ)		
ROOM MODEL	125	250	500	1K	2K	4K	NIC
	NOISE REDUCTION (dB)						
CL SINGLE WALL	19	30	39	50	58	59	41
C SINGLE WALL STANDARD	24	32	44	53	58	61	45
C SINGLE WALL ADVANCED	31	44	57	63	68	67	51
H SINGLE WALL	28	36	46	53	58	62	49

#### **Fully Customizable**



Eckel's team of experts supplies customized rooms to meet the requirements of our valued audiologist clientele and their customers

**CL 66 - 88 / HL 66 - 88** Single Wall **Audiology Rooms** 

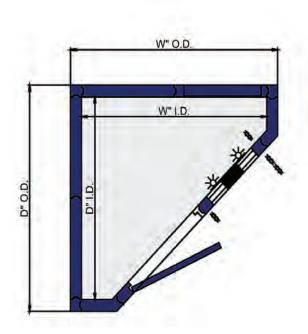
#### Cam-Lock & H Batten

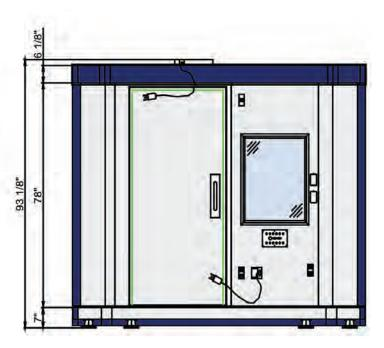
All rooms are available in Cam-Lock or H Batten configurations.

#### **Optional Features**

HVAC Collars (1 set) Single Wall Rooms (Includes Internal Utility Box For Thermostat by Others ) 20" BY 60" (508mm x 1524mm) Window in Door Upgrade TO 36" Clear Opening Door Sprinkler Access Hole Extra Duplex Outlets

#### 7" (178mm) Total Rise Isolated Floor





Model	Outside Dimensions	Inside Dimensions	Floor Area	Weight
	Width (W) x Depth (D) x Height (H)	Width (W) x Depth (D) x Height (H)	sq ft / sq m	lb/kg
CL-66 / HL-66	6'6" x 6'6" x 7'9"	5'10" x 5'10" x 6'6"	29.75 sq ft	2045 lb
	1981mm x 1981mm x 2362mm	1778mm x 1778mm x 1981mm	2.76 sq m	928 kg
CL-88 / HL-88	8'0" x 8'0" x 7'9"	7'4" x 7'4" x 6'6"	45.60 sq ft	2757 lb
	2438mm x 2438mm x 2362mm	2235mm x 2235mm x 1981mm	4.24 sq m	1250 kg



CL 11 - 13 LP / HL 11 - 13 LP Single Wall **Audiology Rooms** 

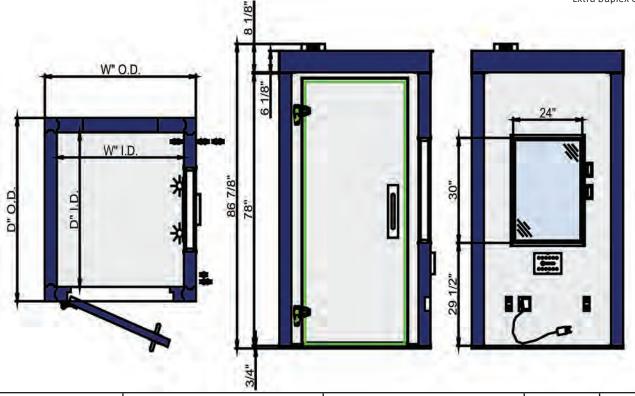
#### Cam-Lock & H Batten

All rooms are available in Cam-Lock or H Batten configurations.

#### **Optional Features**

HVAC Collars (1 set) Single Wall Rooms (Includes Internal Utility Box For Thermostat by Others ) 20" BY 60" (508mm x 1524mm) Window in Door Upgrade TO 36" Clear Opening Door Sprinkler Access Hole Extra Duplex Outlets

#### 19/16" (14mm) Rise - Low Profile (LP) Rubber Floor



Model	Outside Dimensions	Inside Dimensions	Floor Area	Weight
	Width (W) x Depth (D) x Height (H)	Width (W) x Depth (D) x Height (H)	sq ft / sq m	lb / kg
CL-11 LP / HL-11 LP	4'4" x 3'5" x 7'3"	3′8″ x 2′9″ x 6′6″	14.00 sq ft	952 lb
	1321mm x 1041mm x 2210mm	1118mm x 838mm x 1981mm	1.30 sq m	432 kg
CL-11A LP / HL-11A LP	4'4" x 4'4" x 7'3"	3'8" x 3'8" x 6'6"	18.75 sq ft	1086 lb
	1321mm x 1321mm x 2210mm	1118mm x 1118mm x 1981mm	1.74 sq m	493 kg
CL-12 LP / HL-12 LP	5'3" x 4'4" x 7'3"	4′7″ x 3′8″ x 6′6″	22.73 sq ft	1221 lb
	1600mm x 1321mm x 2210mm	1397mm x 1118mm x 1981mm	2.11 sq m	554 kg
CL-12B LP / HL-12B LP	6'2" x 4'4" x 7'3"	5'6" x 3'8" x 6'6"	26.72 sq ft	1354 lb
	1880mm x 1321mm x 2210mm	1676mm x 1118mm x 1981mm	2.48 sq m	614 kg
CL-13 LP / HL-13 LP	6'2" x 5'3" x 7'3"	5'6" x 4'7" x 6'6"	32.38 sq ft	1508 lb
	1880mm x 1600mm x 2210mm	1676mm x 1397mm x 1981mm	3.01 sq m	684 kg

Eckel's CL LP Series of audiology rooms are ideal for medium noise, low traffic areas.

CL 12A - 17 LP / HL 12A - 17 LP Single Wall **Audiology Rooms** 

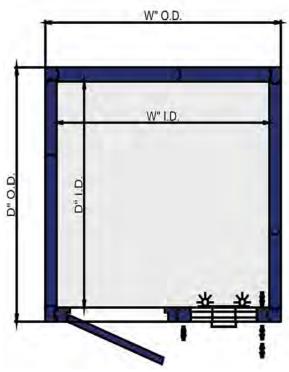
#### Cam-Lock & H Batten

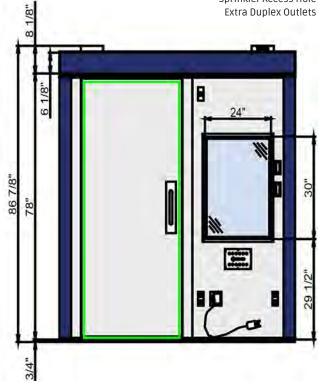
All rooms are available in Cam-Lock or H Batten configurations.

#### **Optional Features**

HVAC Collars (1 set) Single Wall Rooms (Includes Internal Utility Box For Thermostat by Others ) 20" BY 60" (508mm x 1524mm) Window in Door Upgrade TO 36" Clear Opening Door Sprinkler Access Hole







Model	Outside Dimensions	Inside Dimensions	Floor Area	Weight
	Width (W) x Depth (D) x Height (H)	Width (W) x Depth (D) x Height (H)	sq ft / sq m	lb/kg
CL-12A LP / HL-12A LP	7'1" x 4'4" x 7'3"	6'5" x 3'8" x 6'6"	30.67 sq ft	1488 lb
	2159mm x 1321mm x 2210mm	1956mm x 1118mm x 1981mm	2.85 sq m	675 kg
CL-14 LP / HL-14 LP	7'1" x 6'2" x 7'3"	6′5″ x 5′6″ x 6′6″	43.48 sq ft	1808 lb
	2159mm x 1880mm x 2210mm	1956mm x 1676mm x 1981mm	4.04 sq m	820 kg
CL-14A LP / HL 14A LP	7'1" x 7'1" x 7'3"	6′5″ x 6′5″ x 6′6″	50.17 sq ft	1967 lb
	2159mm x 2159mm x 2210mm	1956mm x 1956mm x 1981mm	4.66 sq m	892 kg
CL-15 LP / HL 15 LP	7'1" x 8'0" x 7'3"	6'5" x 7'4" x 6'6"	56.66 sq ft	2126 lb
	2159mm x 2438mm x 2210mm	1956mm x 2235mm x 1981mm	5.26 sq m	964 kg
CL-15A LP / HL-15A LP	8′0″ x 8′0″ x 7′3″	7'4" x 7'4" x 6'6"	64.00 sq ft	2293 lb
	2438mm x 2438mm x 2210mm	2235mm x 2235mm x 1981mm	5.95 sq m	1040 kg
CL-16 LP / HL-16 LP	8'11" x 8'0" x 7'3"	8′3″ x 7′4″ x 6′6″	71.73 sq ft	2462 lb
	2718mm x 2438mm x 2210mm	2515mm x 2235mm x 1981mm	6.66 sq m	1117 kg
CL-17 LP / HL-17 LP	9'10" x 8'11" x 7'3"	9'2" x 8'3" x 6'6"	87.68 sq. ft.	2815 lb
	2997mm x 2718mm x 2210mm	2794mm x 2515mm x 1981mm	8.15 sq. m.	1277 kg

Eckel Audiology Booths, Rooms & Suites Definitive Noise Control.

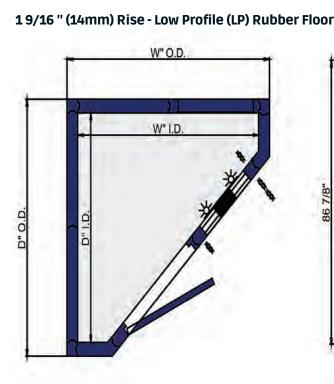
CL 66 - 88 LP / HL 66 - 88 LP Single Wall **Audiology Rooms** 

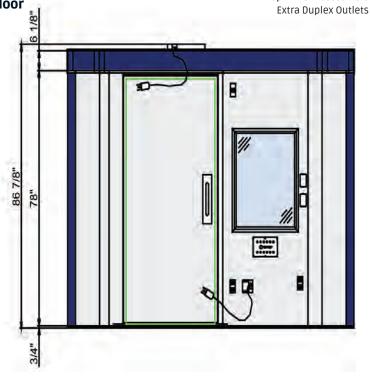
#### Cam-Lock & H Batten

All rooms are available in Cam-Lock or H Batten configurations.

#### **Optional Features**

HVAC Collars (1 set) Single Wall Rooms (Includes Internal Utility Box For Thermostat by Others ) 20" BY 60" (508mm x 1524mm) Window in Door Upgrade TO 36" Clear Opening Door Sprinkler Access Hole





Model	Outside Dimensions	Inside Dimensions	Floor Area	Weight
	Width (W) x Depth (D) x Height (H)	Width (W) x Depth (D) x Height (H)	sq ft / sq m	lb/kg
CL-66 LP / HL-66 LP	6'6" x 6'6" x 7'3"	5′10″ x 5′10″ x 6′6″	29.75 sq ft	1618 lb
	1981mm x 1981mm x 2210mm	1778mm x 1778mm x 1981mm	2.76 sq m	734 kg
CL-88 LP / HL-88 LP	8′0″ x 8′0″ x 7′3″	7`4" x 7'4" x 6'6"	45.60 sq ft	2112 lb
	2438mm x 2438mm x 2210mm	2235mm x 2235mm x 1981mm	4.24 sq m	958 kg



CL 11 - 13 LP2/ HL 11 - 13 LP2 Single Wall **Audiology Rooms** 

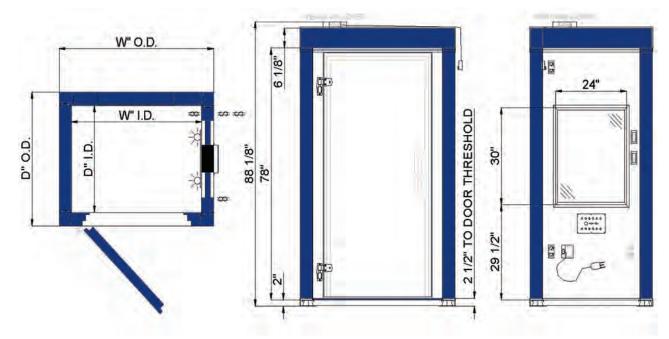
#### Cam-Lock & H Batten

All rooms are available in Cam-Lock or H Batten configurations.

#### **Optional Features**

HVAC Collars (1 set) Single Wall Rooms (Includes Internal Utility Box For Thermostat by Others ) 20" BY 60" (508mm x 1524mm) Window in Door Upgrade TO 36" Clear Opening Door Sprinkler Access Hole Extra Duplex Outlets

#### 2" (51mm) Total Rise Isolated Floor



Model	Outside Dimensions	Inside Dimensions	Floor Area	<b>Weight</b>
	Width (W) x Depth (D) x Height (H)	Width (W) x Depth (D) x Height (H)	sq ft / sq m	lb kg
CL-11 LP2 /HL-11 LP2	4'4" x 3'5" x 7'4"	3'8" x 2'9" x 6'6"	14.00 sq ft	1102 lb
	1321mm x 1041mm x 2235mm	1118mm x 838mm x 1981mm	1.30 sq m	500 kg
CL-11A LP2 /HL-11A LP2	4'4" x 4'4" x 7'4"	3'8" x 3'8" x 6'6"	18.75 sq ft	1276 lb
	1321mm x 1321mm x 2235mm	1118mm x 1118mm x 1981mm	1.74 sq m	579 kg
CL-12 LP2 /HL-12 LP2	5′3″ x 4′4″ x 7′4″	4'7" x 3'8" x 6'6"	22.73 sq ft	1451 lb
	1600mm x 1321mm x 2235mm	1397mm x 1118mm x 1981mm	2.11 sq m	658 kg
CL-12B LP2 /HL-12B LP2	6'2" x 4'4" x 7'4"	5'6" x 3'8" x 6'6"	26.72 sq ft	1625 lb
	1880mm x 1321mm x 2235mm	1676mm x 1118mm x 1981mm	2.48 sq m	737 kg
CL-13 LP2 /HL-13 LP2	6'2" x 5'3" x 7'4"	5'6" x 4'7" x 6'6"	32.38 sq ft	1836 lb
	1880mm x 1600mm x 2235mm	1676mm x 1397mm x 1981mm	3.01 sq m	833 kg

Eckel's CL LP2 Series of audiology rooms are ideal for medium noise, high traffic areas.

CL 12A - 17 LP2 / HL 12A - 17 LP2 Single Wall **Audiology Rooms** 

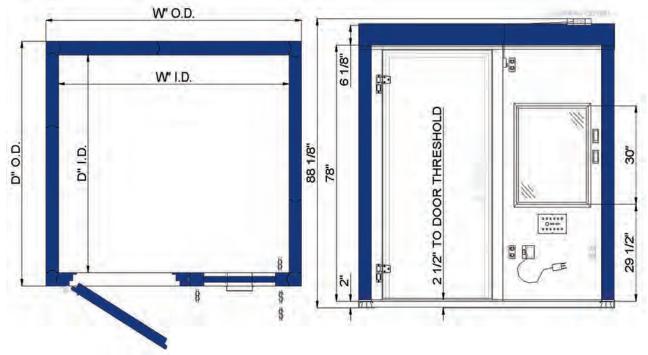
#### Cam-Lock & H Batten

All rooms are available in Cam-Lock or H Batten configurations.

#### **Optional Features**

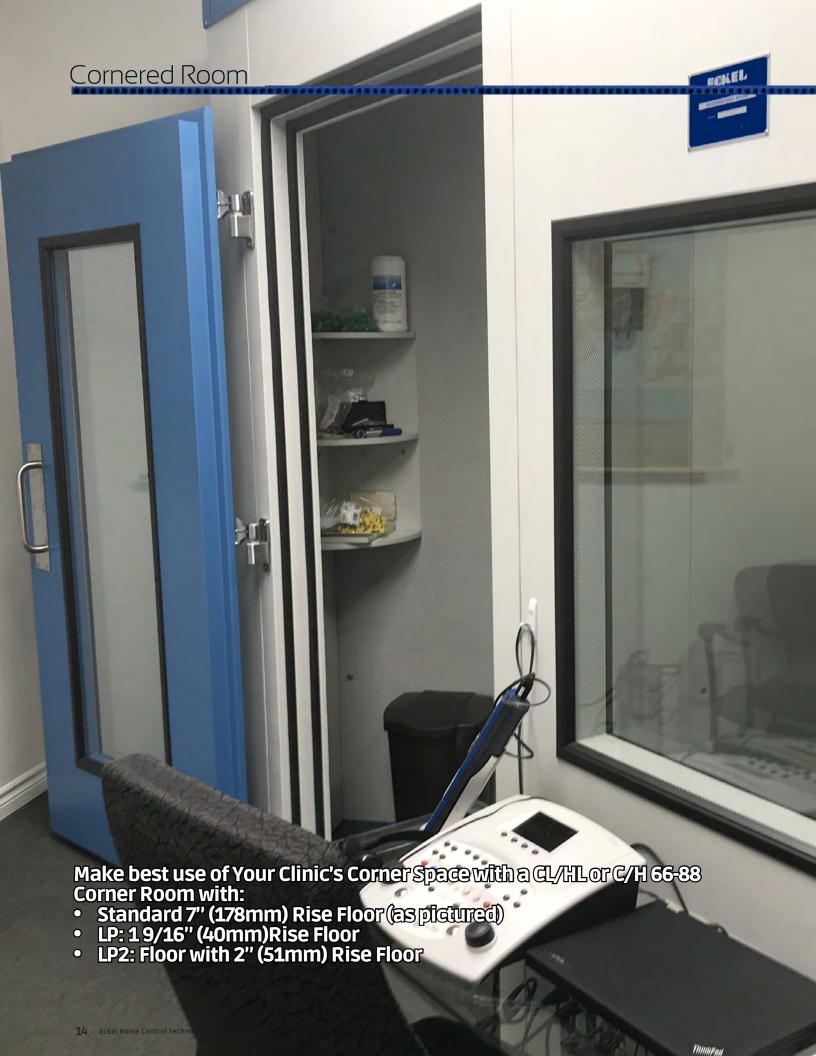
HVAC Collars (1 set) Single Wall Rooms (Includes Internal Utility Box For Thermostat by Others ) 20" BY 60" (508mm x 1524mm) Window in Door Upgrade TO 36" Clear Opening Door Sprinkler Access Hole Extra Duplex Outlets

#### 2" (51mm) Total Rise Isolated Floor



Model	Outside Dimensions	Inside Dimensions	Floor Area	Weight
	Width (W) x Depth (D) x Height (H)	Width (W) x Depth (D) x Height (H)	sq ft / sq m	lb/kg
CL-12A LP2 / HL-12A LP2	7'1" x 4'4" x 7'4"	6′5″ x 3′8″ x 6′6″	30.67 sq ft	1799 lb
	2159mm x 1321mm x 2235mm	1956mm x 1118mm x 1981mm	2.85 sq m	816 kg
CL-14 LP2 / HL-14 LP2	7′1″ x 6′2″ x 7′4″	6′5″ x 5′6″ x 6′6″	43.48 sq ft	2249 lb
	2159mm x 1880mm x 2235mm	1956mm x 1676mm x 1981mm	4.04 sq m	1020 kg
CL-14A LP2/ HL 14A LP2	7′1″ x 7′1″ x 7′4″	6′5″ x 6′5″ x 6′6″	50.17 sq ft	2473 lb
	2159mm x 2159mm x 2235mm	1956mm x 1956mm x 1981mm	4.66 sq m	1122 kg
CL-15 LP2/ HL 15 LP2	7′1″ x 8′0″ x 7′4″	6′5″ x 7′4″ x 6′6″	56.66 sq ft	2698 lb
	2159mm x 2438mm x 2235mm	1956mm x 2235mm x 1981mm	5.26 sq m	1224 kg
CL-15A LP2/ HL-15A LP2	8′0″ x 8′0″ x 7′4″	7′4″ x 7′4″ x 6′6″	64.00 sq ft	2939 lb
	2438mm x 2438mm x 2235mm	2235mm x 2235mm x 1981mm	5.95 sq m	1333 kg
CL-16 LP2 / HL-16 LP2	8′11″ x 8′0″ x 7′4″	8′3″ x 7′4″ x 6′6″	71.73 sq ft	3182 lb
	2718mm x 2438mm x 2235mm	2515mm x 2235mm x 1981mm	6.66 sq m	1443 kg
CL-17 LP2 / HL-17 LP2	9'10" x 8'11" x 7'4"	9'2" x 8'3" x 6'6"	87.68 sq. ft.	3699 lb
	2997mm x 2718mm x 2235mm	2794mm x 2515mm x 1981mm	8.15 sq. m.	1678 kg

Ductwork is a frequent pathway of unwanted sound. Eckel takes measures to reduce noise transfer through ducts and conduits.



CL 66 - 88 LP2 / HL 66 - 88 LP2 Single Wall **Audiology Rooms** 

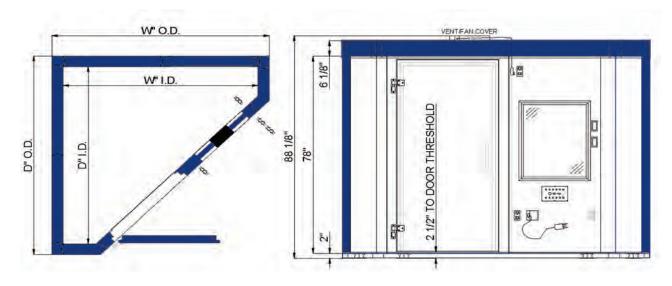
#### Cam-Lock & H Batten

All rooms are available in Cam-Lock or H Batten configurations.

#### **Optional Features**

HVAC Collars (1 set) Single Wall Rooms (Includes Internal Utility Box For Thermostat by Others ) 20" BY 60" (508mm x 1524mm) Window in Door Upgrade TO 36" Clear Opening Door Sprinkler Access Hole Extra Duplex Outlets

#### 2" (51mm) Total Rise Isolated Floor



Model	Outside Dimensions	Inside Dimensions	Floor Area	Weight
	Width (W) x Depth (D) x Height (H)	Width (W) x Depth (D) x Height (H)	sq ft / sq m	lb / kg
CL-66 LP2 / HL-66 LP2	6′6″ x 6′6″ x 7′4″	5′10″ x 5′10″ x 6′6″	29.75 sq ft	2045 lb
	1981mm x 1981mm x 2235mm	1778mm x 1778mm x 1981mm	2.76 sq m	928 kg
CL-88 LP2 / HL-88 LP2	8′0″ x 8′0″ x 7′4″	7`4" x 7'4" x 6'6"	45.60 sq ft	2757 lb
	2438mm x 2438mm x 2235mm	2235mm x 2235mm x 1981mm	4.24 sq m	1251 kg



#### **Ease of Access**



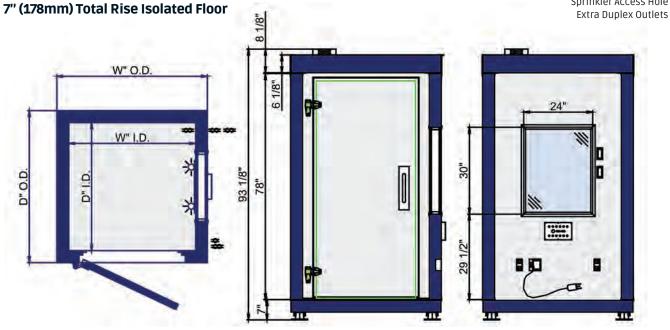
C 11 - 13 / H 11 - 13 Single Wall **Audiology Rooms** 

#### Cam-Lock & H Batten

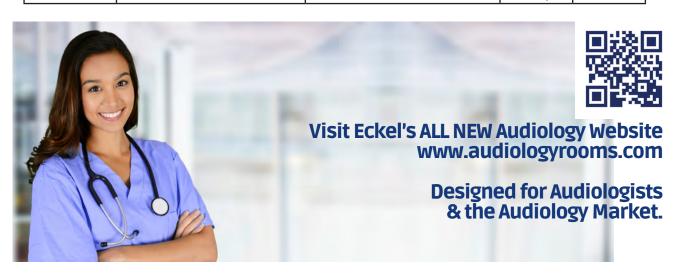
All rooms and suites are available in Cam-Lock or H Batten configurations.

#### **Optional Features**

HVAC Collars (1 set) Single Wall Rooms (Includes Internal Utility Box For Thermostat by Others ) 20" BY 60" (508mm x 1524mm) Window in Door Upgrade TO 36" Clear Opening Door Sprinkler Access Hole



Model	Outside Dimensions	Inside Dimensions	Floor Area	Weight
	Width (W) x Depth (D) x Height (H)	Width (W) x Depth (D) x Height (H)	sq ft / sq m	lb/kg
C-11 / H-11	4'4" x 3'5" x 7'9"	3′8″ x 2′9″ x 6′6″	14.00 sq ft	1518 lb
	1321mm x 1041mm x 2362mm	1118mm x 838mm x 1981mm	1.30 sq m	689 kg
C-11A/H-11A	4'4" x 4'4" x 7'9"	3'8" x 3'8" x 6'6"	18.75 sq ft	1754 lb
	1321mm x 1321mm x 2362mm	1118mm x 1118mm x 1981mm	1.74 sq m	796 kg
C-12 / H-12	5'3" x 4'4" x 7'9"	4'7" x 3'8" x 6'6"	22.73 sq ft	1993 lb
	1600mm x 1321mm x 2362mm	1397mm x 1118mm x 1981mm	2.11 sq m	904 kg
C-12B/H-12B	6'2" x 4'4" x 7'9"	5'6" x 3'8" x 6'6"	26.72 sq ft	2229 lb
	1880mm x 1321mm x 2362mm	1676mm x 1118mm x 1981mm	2.48 sq m	1011 kg
C-13/H-13	6'2" x 5'3" x 7'9"	5'6" x 4'7" x 6'6"	32.38 sq ft	2515 lb
	1880mm x 1600mm x 2362mm	1676mm x 1397mm x 1981mm	3.01 sq m	1141 kg



C 12A - 17 / H 12A - 17 Single Wall **Audiology Rooms** 

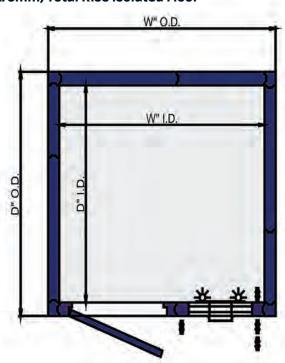
#### Cam-Lock & H Batten

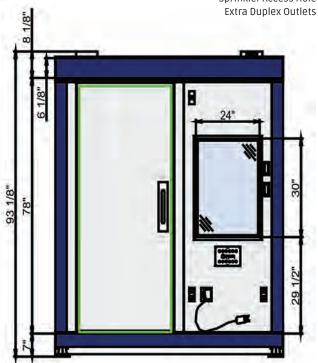
All rooms and suites are available in Cam-Lock or H Batten configurations.

#### **Optional Features**

HVAC Collars (1 set) Single Wall Rooms (Includes Internal Utility Box For Thermostat by Others ) 20" BY 60" (508mm x 1524mm) Window in Door Upgrade TO 36" Clear Opening Door Sprinkler Access Hole

#### 7" (178mm) Total Rise Isolated Floor





Model	Outside Dimensions	Inside Dimensions	Floor Area	Weight
	Width (W) x Depth (D) x Height (H)	Width (W) x Depth (D) x Height (H)	sq ft / sq m	lb/kg
C-12A / H-12A	7'1" x 4'4" x 7'9"	6′5″ x 3′8″ x 6′6″	30.67 sq. ft.	2466 lb
	2159mm x 1321mm x 2362mm	1956mm x 1118mm x 1981mm	2.85 sq. m.	1119 kg
C-14 / H-14	7′1″ x 6′2″ x 7′9″	6′5″ x 5′6″ x 6′6″	43.48 sq. ft.	3074 lb
	2159mm x 1880mm x 2362mm	1956mm x 1676mm x 1981mm	4.04 sq. m.	1394 kg
C-14A / H-14A	7'1" x 7'1" x 7'9"	6′5″ x 6′5″ x 6′6″	50.17 sq. ft.	3377 lb
	2159mm x 2159mm x 2362mm	1956mm x 1956mm x 1981mm	4.66 sq. m.	1532 kg
C-15 / H-15	7′1″ x 8′0″ x 7′9″	6′5″ x 7′4″ x 6′6″	56.66 sq. ft.	3680 lb
	2159mm x 2438mm x 2362mm	1956mm x 2235mm x 1981mm	5.26 sq. m.	1670 kg
C-15A / H-15A	8′0″ x 8′0″ x 7′9″	7'4" x 7'4" x 6'6"	64.00 sq. ft.	4005 lb
	2438mm x 2438mm x 2362mm	2235mm x 2235mm x 1981mm	5.95 sq. m.	1817 kg
C-16 / H-16	8'11" x 8'0" x 7'9"	8′3″ x 7′4″ x 6′6″	71.73 sq. ft.	4333 lb
	2718mm x 2438mm x 2362mm	2515mm x 2235mm x 1981mm	6.66 sq. m.	1965 kg
C-17 / H-17	9'10" x 8'11" x 7'9"	9'2" x 8'3" x 6'6"	87.68 sq. ft.	5030 lb
	2997mm x 2718mm x 2362mm	2794mm x 2515mm x 1981mm	8.15 sq. m.	2282 kg

Eckel's C Series of audiology rooms are ideal for high noise, high traffic areas.

C 66 - 88 / H 66 - 88 Single Wall **Audiology RoomS** 

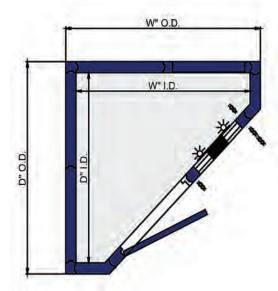
#### Cam-Lock & H Batten

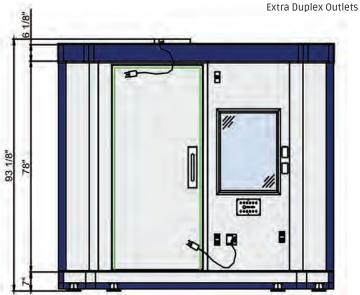
All rooms and suites are available in Cam-Lock or H Batten configurations.

#### **Optional Features**

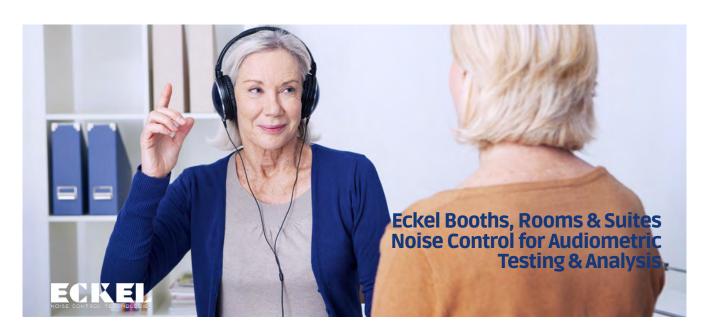
HVAC Collars (1 set) Single Wall Rooms (Includes Internal Utility Box For Thermostat by Others ) 20" BY 60" (508mm x 1524mm) Window in Door Upgrade TO 36" Clear Opening Door Sprinkler Access Hole

#### 7" (178mm) Total Rise Isolated Floor





Model	Outside Dimensions	Inside Dimensions	Floor Area	Weight
	Width (W) x Depth (D) x Height (H)	Width (W) x Depth (D) x Height (H)	sq ft / sq m	lb/kg
C-66 / H-66	6'6" x 6'6" x 7'9"	5′10″ x 5′10″ x 6′6″	29.75 sq ft	2791 lb
	1981mm x 1981mm x 2362mm	1778mm x 1778mm x 1981mm	2.76 sq m	1266 kg
C-88 / H-88	8"0" x 8'0" x 7'9"	7′4″ x 7′4″ x 6′6″	45.60 sq ft	3751 lb
	2438mm x 2438mm x 2362mm	2235mm x 2235mm x 1981mm	4.24 sq m	1701 kg



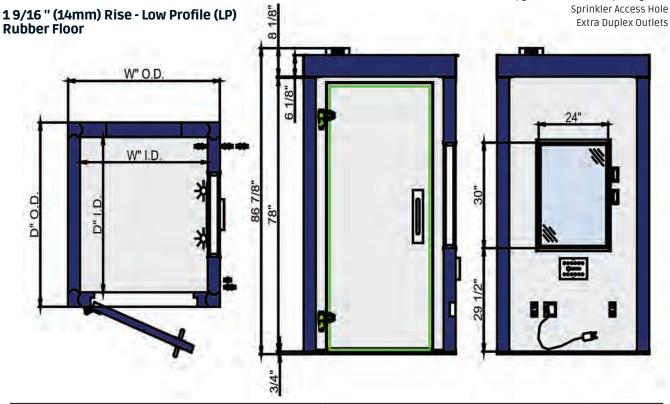
C 11 - 13 LP / H 11 - 13 LP Single Wall **Audiology RoomS** 

#### Cam-Lock & H Batten

All rooms are available in Cam-Lock or H Batten configurations.

#### **Optional Features**

HVAC Collars (1 set) Single Wall Rooms (Includes Internal Utility Box For Thermostat by Others ) 20" BY 60" (508mm x 1524mm) Window in Door Upgrade TO 36" Clear Opening Door Sprinkler Access Hole



Model	Outside Dimensions	Inside Dimensions	Floor Area	Weight
	Width (W) x Depth (D) x Height (H)	Width (W) x Depth (D) x Height (H)	sq ft / sq m	lb/kg
C-11 LP / H-11 LP	4'4" x 3'5" x 7'3"	3′8″ x 2′9″ x 6′6″	14.00 sq ft	1320 lb
	1321mm x 1041mm x 2210mm	1118mm x 838mm x 1981mm	1.30 sq m	599 kg
C-11A LP / H-11A LP	4'4" x 4'4" x 7'3"	3'8" x 3'8" x 6'6"	18.75 sq ft	1504 lb
	1321mm x 1321mm x 2210mm	1118mm x 1118mm x 1981mm	1.74 sq m	682 kg
C-12 LP / H-12 LP	5′3″ x 4′4″ x 7′3″	4'7" x 3'8" x 6'6"	22.73 sq ft	1689 lb
	1600mm x 1321mm x 2210mm	1397mm x 1118mm x 1981mm	2.11 sq m	766 kg
C-12B LP / H-12B LP	6′2″ x 4′4″ x 7′3″	5′6″ x 3′8″ x 6′6″	26.72 sq ft	1873 lb
	1880mm x 1321mm x 2210mm	1676mm x 1118mm x 1981mm	2.48 sq m	850 kg
C-13 LP / H-13 LP 6'2" x 5'3" x 7'3"		5′6″ x 4′7″ x 6′6″	32.38 sq ft	2083 lb
1880mm x 1600mm x 2210mm		1676mm x 1397mm x 1981mm	3.01 sq m	945 kg

Noise Reduction Coefficient (NRC) ratings measure materials for their sound absorptive quality. An NRC value of 0.40 is the minimum threshold of material considered to be sound absorptive.

C 12A - 17 LP / H 12A - 17 LP Single Wall **Audiology Rooms** 

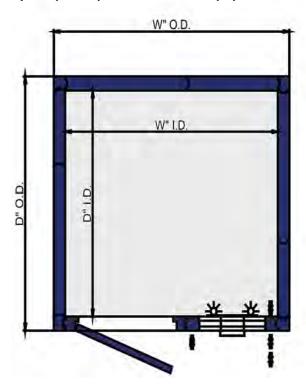
#### Cam-Lock & H Batten

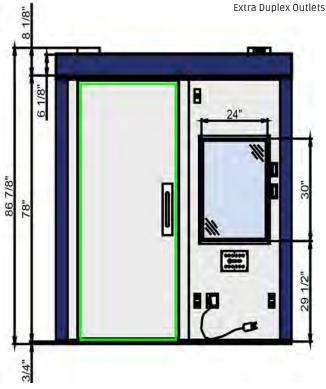
All rooms are available in Cam-Lock or H Batten configurations.

#### **Optional Features**

HVAC Collars (1 set) Single Wall Rooms (Includes Internal Utility Box For Thermostat by Others ) 20" BY 60" (508mm x 1524mm) Window in Door Upgrade TO 36" Clear Opening Door Sprinkler Access Hole

#### 19/16" (14mm) Rise - Low Profile (LP) Rubber Floor





Model	Outside Dimensions	Inside Dimensions	Floor Area	Weight
	Width (W) x Depth (D) x Height (H)	Width (W) x Depth (D) x Height (H)	sq ft / sq m	lb / kg
C-12A LP / H-12A LP	7'1" x 4'4" x 7'3"	6′5″ x 3′8″ x 6′6″	30.67 sq. ft.	2057 lb
	2159mm x 1321mm x 2210mm	1956mm x 1118mm x 1981mm	2.85 sq. m.	933 kg
C-14 LP / H-14 LP	7′1″ x 6′2″ x 7′3″	6′5″ x 5′6″ x 6′6″	43.48 sq. ft.	2493 lb
	2159mm x 1880mm x 2210mm	1956mm x 1676mm x 1981mm	4.04 sq. m.	1131 kg
C-14A LP / H-14A LP	7'1" x 7'1" x 7'3"	6′5″ x 6′5″ x 6′6″	50.17 sq. ft.	2710 lb
	2159mm x 2159mm x 2210mm	1956mm x 1956mm x 1981mm	4.66 sq. m.	1229 kg
C-15 LP / H-15 LP	7′1″ x 8′0″ x 7′3″	6′5″ x 7′4″ x 6′6″	56.66 sq. ft.	2928 lb
	2159mm x 2438mm x 2210mm	1956mm x 2235mm x 1981mm	5.26 sq. m.	1328 kg
C-15A LP / H-15A LP	8′0″ x 8′0″ x 7′3″	7′4″ x 7′4″ x 6′6″	64.00 sq. ft.	3156 lb
	2438mm x 2438mm x 2210mm	2235mm x 2235mm x 1981mm	5.95 sq. m.	1432 kg
C-16 LP / H-16 LP	8′11″ x 8′0″ x 7′3″	8′3″ x 7′4″ x 6′6″	71.73 sq. ft.	3386 lb
	2718mm x 2438mm x 2210mm	2515mm x 2235mm x 1981mm	6.66 sq. m.	1536 kg
C-17 LP / H-17 LP	9′10″ x 8′11″ x 7′3″	9′2″ x 8′3″ x 6′6″	87.68 sq. ft.	3866 lb
	2997mm x 2718mm x 2210mm	2794mm x 2515mm x 1981mm	8.15 sq. m.	1754 kg

Eckel's C LP Series of audiology rooms are ideal for high noise, high traffic areas.

C 66 - 88 LP / H 66 - 88 LP Single Wall **Audiology Rooms** 

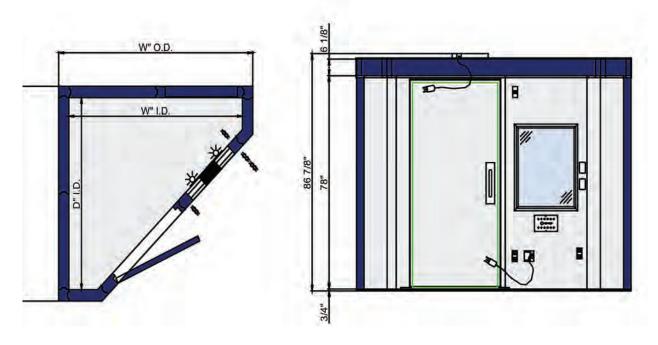
#### Cam-Lock & H Batten

All rooms are available in Cam-Lock or H Batten configurations.

#### **Optional Features**

HVAC Collars (1 set) Single Wall Rooms (Includes Internal Utility Box For Thermostat by Others ) 20" BY 60" (508mm x 1524mm) Window in Door Upgrade TO 36" Clear Opening Door Sprinkler Access Hole Extra Duplex Outlets

#### 19/16" (14mm) Rise - Low Profile (LP) Rubber Floor



Model	Outside Dimensions	Inside Dimensions	Floor Area	1316Weight
	Width (W) x Depth (D) x Height (H)	Width (W) x Depth (D) x Height (H)	sq ft / sq m	lb / kg
C-66 LP / H-66 LP	6′6″ x 6′6″ x 7′3″	5′10″ x 5′10″ x 6′6″	29.75 sq. ft.	2229 lb
	1981mm x 1981mm x 2210mm	1778mm x 1778mm x 1981mm	2.76 sq. m.	1011 kg
C-88 LP / H-88 LP	8′0″ x 8′0″ x 7′3″	7′4″ x 7′4″ x 6′6″	45.60 sq. ft.	2902 lb
	2438mm x 2438mm x 2210mm	2235mm x 2235mm x 1981mm	4.24 sq. m.	1316 kg



C 11 - 13 (4) LP2 / H 11 - 13 (4) LP2 Single Wall - 4" Thick **Audiology Rooms** 

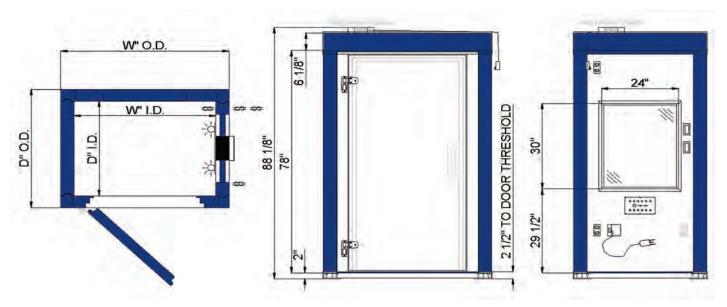
#### Cam-Lock & H Batten

All rooms are available in Cam-Lock or H Batten configurations.

#### **Optional Features**

HVAC Collars (1 set) Single Wall Rooms (Includes Internal Utility Box For Thermostat by Others ) 20" BY 60" (508mm x 1524mm) Window in Door Upgrade TO 36" Clear Opening Door Sprinkler Access Hole Extra Duplex Outlets

#### 2" (51mm) Total Rise Isolated Floor



Model	Outside Dimensions	Inside Dimensions	Floor Area	Weight
	Width (W) x Depth (D) x Height (H)	Width (W) x Depth (D) x Height (H)	sq ft / sq m	lb/kg
C-11 (4) LP2	4'4" x 3'5" x 7'4"	3′8″ x 2′9″ x 6′6″	14.00 sq ft	1320 lb
H-11 (4) LP2	1321mm x 1041mm x 2235mm	1118mm x 838mm x 1981mm	1.30 sq m	599 kg
C-11A (4) LP2	4'4" x 4'4" x 7'4"	3′8″ x 3′8″ x 6′6″	18.75 sq ft	1504 lb
H-11A (4) LP2	1321mm x 1321mm x 2235mm	1118mm x 1118mm x 1981mm	1.74 sq m	682 kg
C-12 (4) LP2	5'3" x 4'4" x 7'4"	4'7" x 3'8" x 6'6"	22.73 sq ft	1689 lb
H-12 (4) LP2	1600mm x 1321mm x 2235mm	1397mm x 1118mm x 1981mm	2.11 sq m	766 kg
C-12B (4) LP2	6'2" x 4'4" x 7'4"	5'6" x 3'8" x 6'6"	26.72 sq ft	1873 lb
H-12B (4) LP2	1880mm x 1321mm x 2235mm	1676mm x 1118mm x 1981mm	2.48 sq m	850 kg
C-13 (4) LP2	6'2" x 5'3" x 7'4"	5'6" x 4'7" x 6'6"	32.38 sq ft	2083 lb
H-13 (4) LP2	1880mm x 1600mm x 2235mm	1676mm x 1397mm x 1981mm	3.01 sq m	945 kg



C 12A - 17 (4) LP2 / H 12A - 17 (4) LP2 Single Wall - 4" Thick **Audiology Rooms** 

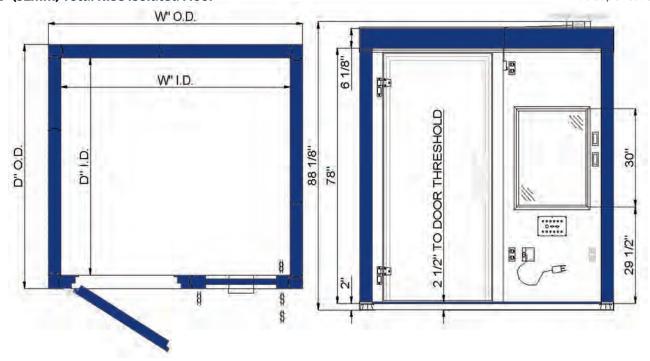
#### Cam-Lock & H Batten

All rooms are available in Cam-Lock or H Batten configurations.

#### **Optional Features**

HVAC Collars (1 set) Single Wall Rooms (Includes Internal Utility Box For Thermostat by Others ) 20" BY 60" (508mm x 1524mm) Window in Door Upgrade TO 36" Clear Opening Door Sprinkler Access Hole Extra Duplex Outlets

#### 2" (51mm) Total Rise Isolated Floor



Model	Outside Dimensions	Inside Dimensions	Floor Area	Weight
	Width (W) x Depth (D) x Height (H)	Width (W) x Depth (D) x Height (H)	sq ft / sq m	lb/kg
C-12A (4) LP2	7'1" x 4'4" x 7'4"	6'5" x 3'8" x 6'6"	30.67 sq. ft.	2057 lb
H-12A (4) LP2	2159mm x 1321mm x 2235mm	1956mm x 1118mm x 1981mm	2.85 sq. m.	933 kg
C-14 (4) LP2	7'1" x 6'2" x 7'4"	6′5″ x 5′6″ x 6′6″	43.48 sq. ft.	2493 lb
H-14 (4) LP2	2159mm x 1880mm x 2235mm	1956mm x 1676mm x 1981mm	4.04 sq. m.	1131 kg
C-14A (4) LP2	7'1" x 7'1" x 7'4"	6′5″ x 6′5″ x 6′6″	50.17 sq. ft.	2710 lb
H-14A (4) LP2	2159mm x 2159mm x 2235mm	1956mm x 1956mm x 1981mm	4.66 sq. m.	1229 kg
C-15 (4) LP2	7'1" x 8'0" x 7'4"	6′5″ x 7′4″ x 6′6″	56.66 sq. ft.	2928 lb
H-15 (4) LP2	2159mm x 2438mm x 2235mm	1956mm x 2235mm x 1981mm	5.26 sq. m.	1328 kg
C-15A (4) LP2	8'0" x 8'0" x 7'4"	7'4" x 7'4" x 6'6"	64.00 sq. ft.	3156 lb
H-15A (4) LP2	2438mm x 2438mm x 2235mm	2235mm x 2235mm x 1981mm	5.95 sq. m.	1432 kg
C-16 (4) LP2	8′11″ x 8′0″ x 7′4″	8′3″ x 7′4″ x 6′6″	71.73 sq. ft.	3386 lb
H-16 (4) LP2	2718mm x 2438mm x 2235mm	2515mm x 2235mm x 1981mm	6.66 sq. m.	1536 kg
C-17 (4) LP2	9'10" x 8'11" x 7'4"	9′2″ x 8′3″ x 6′6″	87.68 sq. ft.	3866 lb
H-17 (4) LP2	2997mm x 2718mm x 2235mm	2794mm x 2515mm x 1981mm	8.15 sq. m.	1754 kg

Eckel's C LP2 Series of audiology rooms are ideal for high noise, high traffic areas.

C 66 - 88 LP2 / H 66 - 88 LP2 Single Wall **Audiology Rooms** 

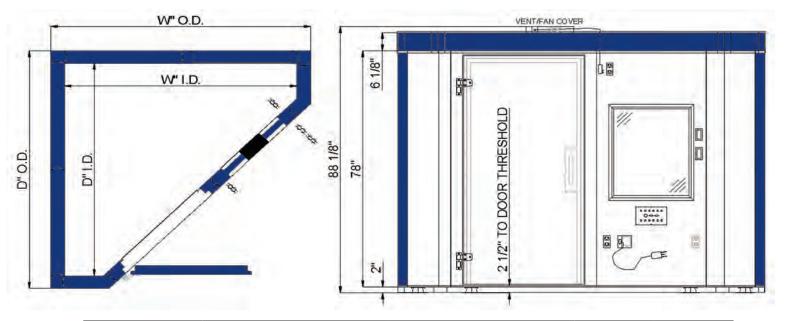
#### Cam-Lock & H Batten

All rooms are available in Cam-Lock or H Batten configurations.

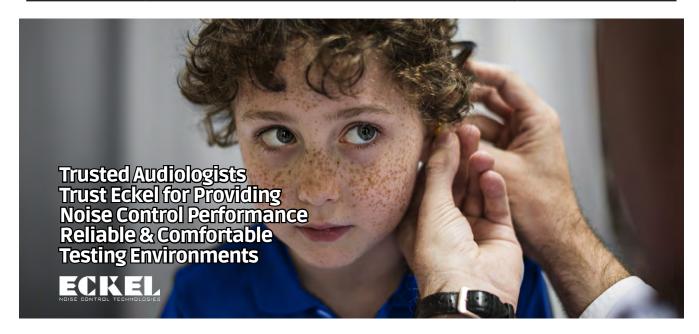
#### **Optional Feature**

HVAC Collars (1 set) Single Wall Rooms (Includes Internal Utility Box For Thermostat by Others ) 20" BY 60" (508mm x 1524mm) Window in Door Upgrade TO 36" Clear Opening Door Sprinkler Access Hole Extra Duplex Outlets

#### 2" (51mm) Total Rise Isolated Floor



Model	Outside Dimensions	Inside Dimensions	Floor Area	1316Weight
	Width (W) x Depth (D) x Height (H)	Width (W) x Depth (D) x Height (H)	sq ft / sq m	lb / kg
C-66 LP2 / H-66 LP2	6′6″ x 6′6″ x 7′4″	5′10″ x 5′10″ x 6′6″	29.75 sq. ft.	2229 lb
	1981mm x 1981mm x 2235mm	1778mm x 1778mm x 1981mm	2.76 sq. m.	1011 kg
C-88 LP2 / H-88 LP2	8′0″ x 8′0″ x 7′4″	7′4″ x 7′4″ x 6′6″	45.60 sq. ft.	2902 lb
	2438mm x 2438mm x 2235mm	2235mm x 2235mm x 1981mm	4.24 sq. m.	1316 kg



### <u>Advanced Audiology Rooms Specifications</u>

C 11-13 (6) LP2 / H 11-13 (6) LP2 Single Wall - 6" Thick **Audiology Rooms** 

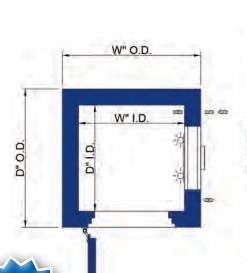
2" (51mm) Total Rise Isolated Floor

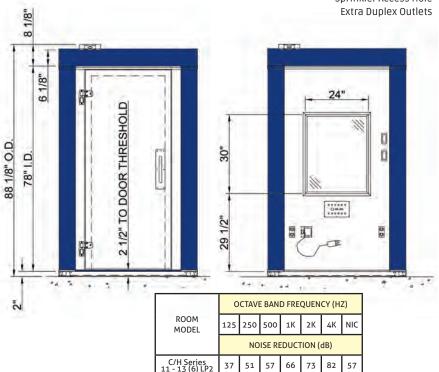
#### Cam-Lock & H Batten

All rooms and suites are available in Cam-Lock or H Batten configurations.

#### **Optional Features**

HVAC Collars (1 set) Single Wall Rooms (Includes Internal Utility Box For Thermostat by Others ) 20" BY 60" (508mm x 1524mm) Window in Door Upgrade TO 36" Clear Opening Door Sprinkler Access Hole





Model	Outside Dimensions	Inside Dimensions	Floor Area	Weight
	Width (W) x Depth (D) x Height (H)	Width (W) x Depth (D) x Height (H)	sq ft / sq m	lb/kg
C-11 (6) LP2	4′4″ x 3′5″ x 7′4″	3'4" x 2'5" x 6'6" – 28 Clear Open	14.00 sq ft	1697 lb
H-11 (6) LP2	1321mm x 1041mm x 2235mm	1016mm x 736mm x 1981mm	1.30 sq m	770 kg
C-11A (6) LP2	4'4" x 4'4" x 7'4"	3'4" x 2'5" x 6'6" – 28 Clear Open	18.75 sq ft	1953 lb
H-11A (6) LP2	1321mm x 1321mm x 2235mm	1016mm x 736mm x 1981mm	1.74 sq m	886 kg
C-12 (6) LP2	5′3″ X 4′4″ x 7′4″	4′3″ X 3′4″ x 6′6″	22.73 sq ft	2212 lb
H-12 (6) LP2	1600mm x 1321mm x 2235mm	1295mm x 1016mm x 1981mm	2.11 sq m	1003 kg
C-12A (6) LP2	7'1" x 4'4" x 7'4"	6′1″ X 3′4″ x 6′6″	30.67 sq. ft.	2724 lb
H-12A (6) LP2	2159mm x 1321mm x 2235mm	1854mm x 1016mm x 1981mm	2.85 sq. m.	1236 kg
C-12B (6) LP2	6'2" X 4'4" x 7'4"	5′2″ X 3′4″ x 6′6″	26.72 sq ft	2468 lb
H-12B (6) LP2	1880mm x 1321mm x 2235mm	1575mm x 1016mm x 1981mm	2.48 sq m	1119 kg
C-13 (6) LP2	6'2" X 5'3" x 7'4"	5′2″ X 4′3″ x 6′6″	32.38 sq ft	2773 lb
H-13 (6) LP2	1880mm x 1600mm x 2235mm	1575mm x 1295mm x 1981mm	3.01 sq m	1258 kg

Discover the superior sound absorption of Eckel's new audiology rooms featuring 6" Thick Walls.

C 14-17 (6) LP2 / H 14-17 (6) LP2 Single Wall - 6" Thick **Audiology Rooms** 

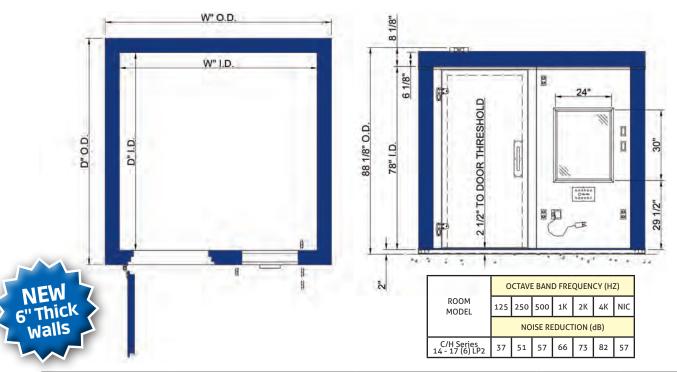
#### Cam-Lock & H Batten

All rooms and suites are available in Cam-Lock or H Batten configurations.

#### **Optional Features**

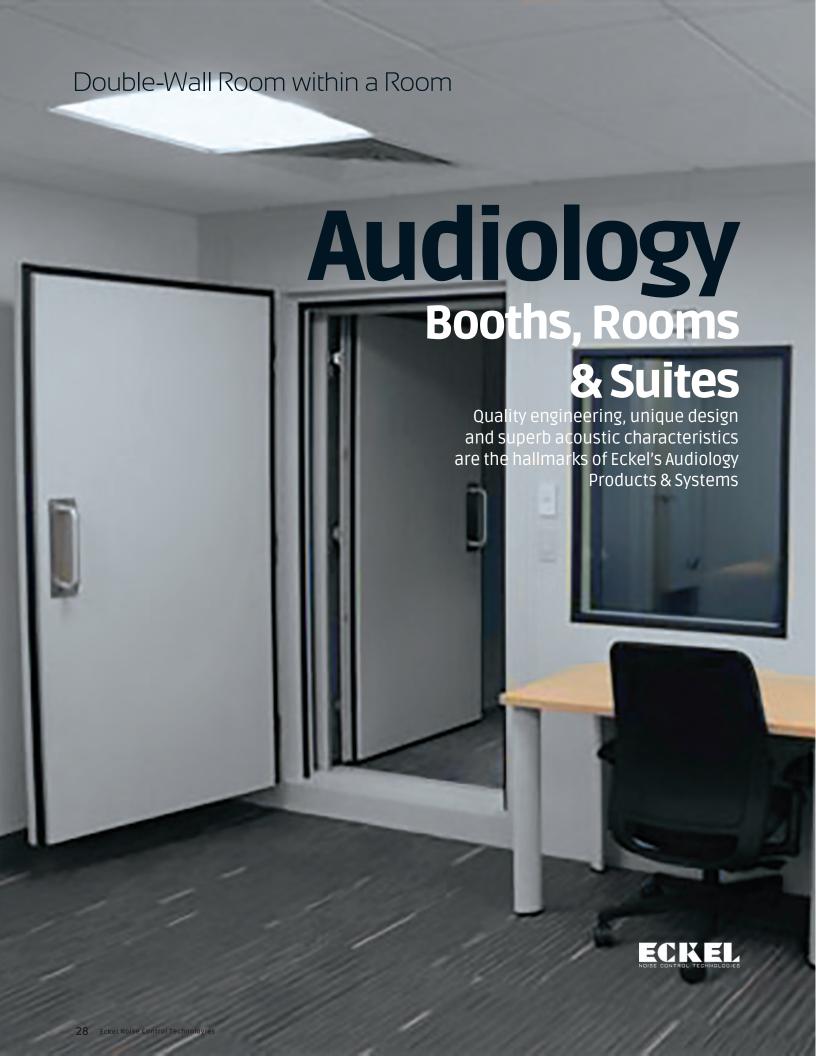
HVAC Collars (1 set) Single Wall Rooms (Includes Internal Utility Box For Thermostat by Others ) 20" BY 60" (508mm x 1524mm) Window in Door Upgrade TO 36" Clear Opening Door Sprinkler Access Hole Extra Duplex Outlets

#### 2" (51mm) Total Rise Isolated Floor



Model	Outside Dimensions	Inside Dimensions	Floor Area	Weight
	Width (W) x Depth (D) x Height (H)	Width (W) x Depth (D) x Height (H)	sq ft / sq m	lb / kg
C-14 (6) LP2	7′1″ x 6′2″ x 7′4″	6′1″ x 5′2″ x 6′6″	43.48 sq. ft.	3370 lb
H-14 (6) LP2	2159mm x 1880mm x 2235mm	1854mm x 1575mm x 1981mm	4.04 sq. m.	1529 kg
C-14A (6) LP2	7'1" x 7'1" x 7'4"	6′1″ x 6′1″ x 6′6″	50.17 sq. ft.	3691 lb
H-14A (6) LP2	2159mm x 2159mm x 2235mm	1854mm x 1854mm x 1981mm	4.66 sq. m.	1674 kg
C-15 (6) LP2	7′1″ x 8′0″ x 7′4″	6′1″ x 7′ x 6′6″	56.66 sq. ft.	4012 lb
H-15 (6) LP2	2159mm x 2438mm x 2235mm	1854mm x 2134mm x 1981mm	5.26 sq. m.	1820 kg
C-15A (6) LP2	8′0″ x 8′0″ x 7′4″	7′ x 7′ x 6′6″	64.00 sq. ft.	4355 lb
H-15A (6) LP2	2438mm x 2438mm x 2235mm	2134mm x 2134mm x 1981mm	5.95 sq. m.	1975 kg
C-16 (6) LP2	8'11" x 8'0" x 7'4"	7'11" x 7' x 6'6"	71.73 sq. ft.	4701 lb
H-16 (6) LP2	2718mm x 2438mm x 2235mm	2413mm x 2134mm x 1981mm	6.66 sq. m.	2132 kg
C-17 (6) LP2	9'10" x 8'11" x 7'4"	8'10" x 7'11" x 6'6"	87.68 sq. ft.	5434 lb
H-17 (6) LP2	2997mm x 2718mm x 2235mm	2692mm x 2413mm x 1981mm	8.15 sq. m.	2465 kg

Because Bigger is Better, we've designed new audiology rooms with 6"Thick Walls for outstanding acoustic performance.



C 24 - 27 / H 24 - 27 Series Double - Wall Clinical **Audiology Rooms** 

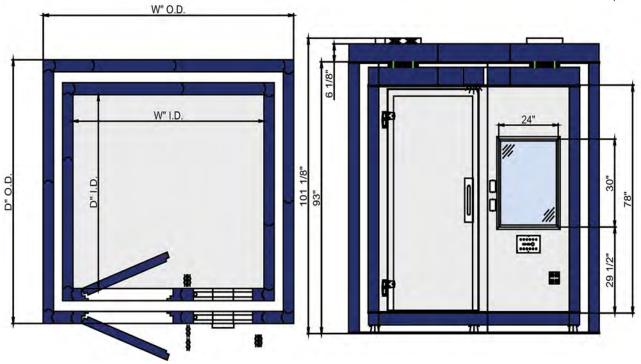
#### Cam-Lock & H Batten

All rooms and suites are available in Cam-Lock or H Batten configurations.

#### **Optional Features**

HVAC Collars (1 set) Single Wall Rooms (Includes Internal Utility Box For Thermostat by Others ) 20" BY 60" (508mm x 1524mm) Window in Door Upgrade TO 36" Clear Opening Door Sprinkler Access Hole Extra Duplex Outlets

#### 7" (178mm) Total Rise Isolated Floor



Model	Outside Dimensions	Inside Dimensions	Floor Area	Weight
	Width (W) x Depth (D) x Height (H)	Width (W) x Depth (D) x Height (H)	sq ft / sq m	lb/kg
C-24 / H-24	8′5″ x 7′5″ x 8′5″	6′5″ x 5′5″ x 6′6″	62.43 sq ft	3562 lb
	2565mm x 2261mm x 2565mm	1956mm x 1651mm x 1981mm	5.80 sq m	1616 kg
C-25 / H-25	9'4" x 8'5" x 8'5"	7′4″ x 6′5″ x 6′6″	78.53 sq ft	4078 lb
	2845mm x 2565mm x 2565mm	2235mm x 1676mm x 1981mm	7.30 sq m	1850 kg
C-26 / H-26	10′3″ x 9′4″ x 8′5″	8′3″ x 7′4″ x 6′6″	95.63 sq ft	4634 lb
	3124mm x 2845mm x 2565mm	2515mm x 2235mm x 1981mm	8.88 sq m	2102 kg
C-27 / H-27	11'2" x 10'3" x 8'5"	9′2″ x 8′3″ x 6′6″	114.4 sq ft	5189 lb
	3404mm x 3124mm x 2565mm	2794mm x 2515mm x 1981mm	10.63 sq m	2354 kg

ROOM	OCTAVE BAND FREQUENCY (HZ)						
MODEL	125	250	500	1K	2K	4K	NIC
		NOISE REDUCTION (dB)					
C DOUBLE WALL STANDARD	44	58	75	86	91	95	67
H DOUBLE WALL STANDARD	48	64	79	81	79	>95	70
H DOUBLE WALL ADVANCED	48	67	95	>95	>95	>95	71



Eckel's Double Wall C Series of audiology rooms are ideal for high noise, high traffic areas.

### ADA Audiology Rooms Specifications

ADA C 14 - 17 LP / H 14 - 17 LP Single Wall **ADA** Compliant **Audiology Rooms** 

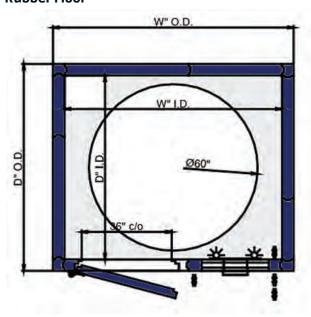
#### Cam-Lock & H Batten

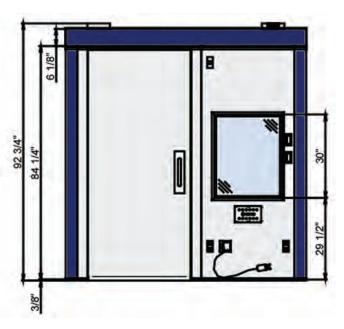
All rooms are available in Cam-Lock or H Batten configurations.

#### **Optional Features:**

HVAC Collars (1 set) Single Wall Rooms (Includes Internal Utility Box For Thermostat by Others ) 20" BY 60" (508mm x 1524mm) Window in Door Upgrade TO 36" Clear Opening Door Sprinkler Access Hole Extra Duplex Outlets

#### 19/16" (14mm) Rise - Low Profile (LP) **Rubber Floor**





Model	Outside Dimensions	Inside Dimensions	Floor Area	Weight
	Width (W) x Depth (D) x Height (H)	Width (W) x Depth (D) x Height (H)	sq ft / sq m	lb/kg
ADA C-14 LP / H-14 LP	7′1″ x 6′2″ x 7′9″	6′5″ x 5′6″ x 7′	43.48 sq. ft.	2646 lb
	2159mm x 1880mm x 2372mm	1956mm x 1676mm x 2134mm	4.04 sq. m.	1200 kg
ADA C-14A LP / H-14A LP	7'1" x 7'1" x 7'9"	6′5″ x 6′5″ x 7′	50.17 sq. ft.	2874 lb
	2159mm x 2159mm x 2372mm	1956mm x 1956mm x 2134mm	4.66 sq. m.	1303 kg
ADA C-15 LP / H-15 LP	7′1″ x 8′0″ x 7′9″	6′5″ x 7′4″ x 7′	56.66 sq. ft.	3102 lb
	2159mm x 2438mm x 2372mm	1956mm x 2235mm x 2134mm	5.26 sq. m.	1407 kg
ADA C-15A LP / H-15A LP	8′0″ x 8′0″ x 7′9″	7'4" x 7'4" x 7'	64.00 sq. ft.	3340 lb
	2438mm x 2438mm x 2372mm	2235mm x 2235mm x 2134mm	5.95 sq. m.	1515 kg
ADA C-16 LP / H-16 LP	8'11" x 8'0" x 7'9"	8′3″ x 7′4″ x 7′	71.73 sq. ft.	3581 lb
	2718mm x 2438mm x 2372mm	2515mm x 2235mm x 2134mm	6.66 sq. m.	1624 kg
ADA C-17 LP / H-17 LP	9'10" x 8'11" x 7'9"	9'2" x 8'3" x 7'	87.68 sq. ft.	4083 lb
	2997mm x 2718mm x 2372mm	2794mm x 2515mm x 2134mm	8.15 sq. m.	1852 kg

The Americans with Disabilities Act prohibits discrimination and guarantees that people requiring accommodation have the same rights to opportunities and services as everyone else.

### **ADA Audiology Rooms Specifications**

ADA C 88 LP / H 88 LP Single Wall ADA Compliant Audiology Rooms

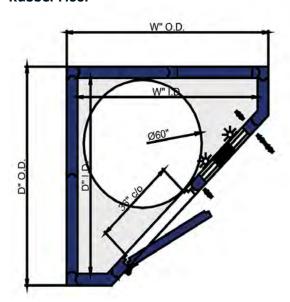
#### Cam-Lock & H Batten

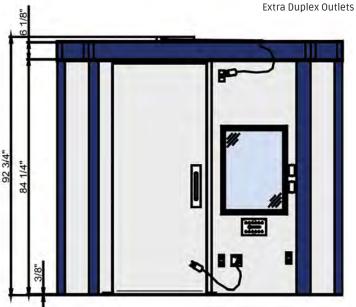
All rooms are available in Cam-Lock or H Batten configurations.

#### **Optional Features**

HVAC Collars (1 set) Single Wall Rooms (Includes Internal Utility Box For Thermostat by Others ) 20" BY 60" (508mm x 1524mm) Window in Door Upgrade TO 36" Clear Opening Door Sprinkler Access Hole

#### 19/16" (14mm) Rise - Low Profile (LP) **Rubber Floor**





Model	Outside Dimensions	Inside Dimensions	Floor Area	Weight
	Width (W) x Depth (D) x Height (H)	Width (W) x Depth (D) x Height (H)	sq ft / sq m	lb / kg
ADA C-88 LP / H-88 LP	8'0" x 8'0" x 7'9"	7′4″ x 7′4″ x 7′	45.60 sq ft	3066 lb
	2483mm x 2483mm x 2362mm	2235mm x 2235mm x 2134mm	4.24 sq m	1391 kg





Audiologists Grow Their Business By Providing Client-focused Environments

I never want my patients to feel claustrophobic or uncomfortable during hearing aid tests...

A number of elements come together to determine whether an audiology career or business is ultimately successful.

In addition to an audiologist's professionalism, proficient skill-set and a controlled noise environment - perhaps the most important factor to staying competitive is the setting

you present to your valued clientele or patients. A modern and well-appointed environment creates a clear path to repeat business and to building a portfolio of satisfied clients.

You are the reflection of your high standards and your audiology clinic is a reflection of your commitment to your clientele.

Eckel engineered noise control products and systems create custom environments conducive to privacy, accommodation and end-user comfort and

satisfaction.

Successful audiologists put the needs and accommodations of their patients first.

An attractive audiology booth, room or suite from Eckel is a sound investment in your career. Eckel Noise Control products and systems are the true standard of the audiology industry.

#### Splash of Colour

Eckel Design Teams are up to any challenge! We love making the design dreams of our creative customers come true. Get Inspired! Contact Eckel today.



43



Limitless Possibility

Eckel has a wide variety of customized panel, room and sufte treatments to make your audiology environment a reflection of you and the dients you serve.



A finish of greens and white make a state of the art audiology system in Ireland shine. Eckel's customized approach to end-user satisfaction allows our clients and their customers to enjoy a wide array of attractive color and image overlay treatments.

ckel's engineered noise control products and systems are strong to the finish with a wide variety of custom treatments to appeal to the style and tastes of your valued clientele.

#### Dream it!

Push the limits of your imagination! Eckel Design Teams deliver a variety of creative custom finishes, corporate branding, bright imagery and memorable color combinations to

present your audiology business ahead of the competition. Children and adults alike are thrilled to find brilliant pictures and colours over the expected sterility of traditional workplace environments.



An audiologist and her hot pink suite bring joy to a child.

# <u> Audiology Booths, Rooms & Suites</u>



Systems are available from Eckel. We are up to any design challenge. Speak with an Eckel representative to outline your customized specialty requirements.



# **Eckel Provides a Variety of Audiology Solutions**

Audio Booths, Rooms and Suites for Diverse Clinical Applications

#### **AB Series Booths**

#### MINI-BOOTHS

Pre-assembled and ready to use AB Series audiology booths offer high performance in a small package. Ideal for small footprint applications including medical offices clinical laboratories, schools, business and industrial settings. Booths are small enough to fit through a standard doorway while large enough to conduct testing. Unique in the market for mini-size. acoustic integrity, durability and utility. Cam-Lock models are fully demountable. Choose from Cam-Lock & Fully Welded models.

#### C/H & CL/HL Series

#### ROOMS

Eckel's C/H and CL/HL Series rooms are the gold standard of the audiology industry. These premium quality, innovative rooms offer a wide range of options designed for precise audiometric measurement applications, including audiology, medical offices, research institutes and more. The series is ideal for industry and private clinics. All models have a clinical jack panel for greater versatility. Ideal for sound field measurements, brain stem audiometry, and hearing aid evaluation.

#### S Series

#### SUITES

Superb acoustic control is attained through high performance double walls, ceiling and floor panels providing outstanding noise control. Suites are available in double-wall designs for high ambient noise applications. Flush sill acoustic doors feature a continuous magnetic seal to maintain acoustical integrity. Custom audiology rooms can be tailored to specific space requirements, and generally include "Room within a Room" designs, which provide optimal acoustic isolation.

#### M Series

#### MULTI

Multi-station suites are ideal for group testing environments. The series features high performance acoustic doors, fully isolated floors, custom interior wall coverings, carpeting and low noise ventilation and air-conditioning systems. Options include multi-glazed observation windows and Low Profile doorways. Designed for multi-person testing, the Eckel M-series is applicable for baseline group testing and found in military and recruitment offices, fire stations and various industries.



Eckel's Unique Cam-Lock system connects and secures panels



Cam-Lock offers flexibility in moving, storing, and shipping audiology systems.



No other audiometric room or booth on the market features this innovative design.



Eckel USA 100 Groton-Shirley Rd. Ayer, Massachusetts 01432 Eckel Product Inquiries
1-800-563-3574 • 1-613-543-2967
support@eckelacoustics.com
sales@eckelacoustics.com

www.audiologyrooms.com

Eckel Canada 35 Allison Avenue PO Box 776 Morrisburg, Ontario KOC 1XO

# Audiology Rooms

Find Your Local e3 Equipment Expert

Toll-free 1-800-323-4371 info@e3diagnostics.com www.e3diagnostics.com

e3 Rep:\_\_\_\_\_

