

Combining the Power of Audiometry and Real Ear Measurement into One System!

With the ever-growing demand for portability, MedRx has merged both diagnostic and fitting capabilities into one small, USB-powered, software-driven system.

- Complete Air, Bone, Speech and Masking Audiometry
- Binaural Live Speech Mapping and Real Ear Measurement
- Powerful 3rd Party Counseling Tools
- Built-in Special Tests, Word Lists and Auto-Scoring
- PC-based and Portable

AVANTARC



Air, Bone, Speech & Masking Audiometry

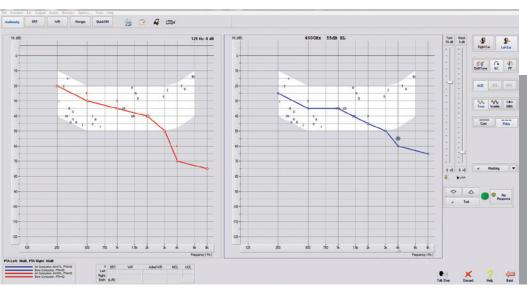
AVANT ARC

ARC Standard Accessories

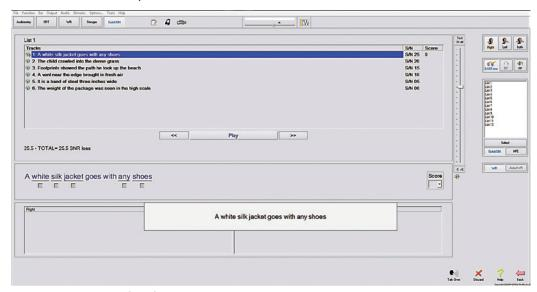
- Sure-Probe™ Binaural Probe Microphone System with Lighted Visual Cues
- Headphones and a Powered Set of Speakers
- Probe Tubes
- Insert Earphones or DD45 Headphone
- Bone Conductor
- Operator Mic / Monitor Headset
- Patient Response Switch
- Talkback Microphone
- External Power Supply
- Auditec Sound File License
- USB Cable, Software, Manuals & Carrying Case
- Optional RECD Coupler



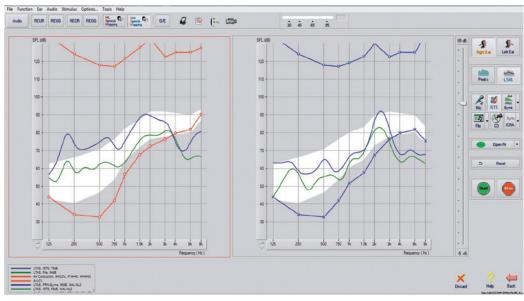
Underside of the unit



AVANT ARC- Audiometry



AVANT ARC — Optional QuickSIN™ Test



Live Speech Mapping including MSS target (other available targets; DSL v5.0, NAL-NL1 and NAL-NL2)

The AVANT ARC

Audiometry & REAL EAR Measurement Combined



Live Speech Mapping & Real Ear Measurement

AVANT ARC

The ARC software has excellent counseling tools

MedRx AVANT ARC

The AVANT ARC combines the power of PC-based Audiometry with the fitting and counseling benefits of REM & Live Speech Mapping into one compact device.

Complete air, bone, speech and masking combined with full REAL EAR and Live Speech Mapping provides the professional with the tools needed to fully test, fit and effectively counsel patients and 3rd-parties all in a sleek, portable and lightweight design.

ARC Software

For loading software, ARC is designed around a common HID protocol, which automatically recognizes and loads drivers when plugged into any USB port — no more dedicated ports and drivers to load manually. This unique system is NOAH[™], TIMS®, BluePrint™ and Sycle.Net™ compatible.

Available Tests


The ARC offers pure tone audiometry via earphones and bone conduction, masking and speech audiometry with SRT (Speech Recognition Threshold), WR (Word Recognition), SISI (Short Increment Sensitivity Index), ABLB (Alternate Binaural Loudness Balance) and Tone Decay Tests. Additional features are HLS (Hearing Loss Simulator) and MHA (Master Hearing Aid). QuickSIN™ testing and automated audiometry are optional. In addition to Live Speech Mapping, the AVANT REM software supports all traditional Real Ear Measurements and includes targets for MSS (Modified Speech Spectrum), DSL v5.0, NAL-NL1 and NAL-NL2 as well as HLS (Hearing Loss Simulator) and MHA (Master Hearing Aid) Modules.

Counseling Tools (HLS/MHA)

The Hearing Loss Simulator demonstrates the effect of the client's hearing loss for the spouse or family member. The program attenuates an input signal to simulate the severity of the loss for the third party. The Master Hearing Aid Simulator demonstrates the benefits of amplification of a hearing aid to an inexperienced user. Using these tools can empower the patient and third party to make informed decisions about their hearing healthcare.



IP30 Insert Earphones come standard with the ARC



Complete your Compact Audiological Suite with the USB Video Otoscope which has a One Cable Connection to your Computer

MedRx, Inc

1200 Starkey Rd., Suite 105, Largo, FL 33771

727-584-9600

Toll Free: 888-392-1234 Fax: 727-584-9602

Email: sales@medrx-usa.com Web: www.medrx-usa.com

Welcome to the New Generation

Specifications

AVANT ARC

About MedRx

MedRx, Inc. is a U.S. based global manufacturer and innovator of advanced computerized diagnostic and hearing instrument fitting technologies, specifically designed for the hearing care professional.

MedRx has created a remarkable New Generation of discreet, yet powerful PC-based instrumentation for Audiometry, Real Ear Measurement, Live Speech Mapping, Hearing Instrument Testing & Evaluation and Video Otoscopy.

Technical Specifications

REAL EAR MEASUREMENT

The Device Meets or exceeds all tests required in the ANSI S3.46-1997 Methods of Measurement of Real-Ear Performance Characteristics of Hearing Aids, along with the requirements of IEC/EN 61669:2001.

Probe Microphones (L/R): Probe Microphone Tube: Measurement Range: Measured Frequency Range:

Test Stimuli:

Dual Electret Microphone Elements Silicone 1.0 mm Nominal Diameter 40-120 ± 3 dB SPI

125-8000Hz

Broadband Noise and Synthesized Random Noise - Pink, White, Byrne LTASS and ANSI weighted; ICRA; ISTS Microphone, File, CD-ROM for Live

Speech Mapping, Chirp

40-90 dB SPL in 1 dB Steps — 200Hz through 8K Hz (depending on speaker wattage and efficiency)

Test Stimulus Accuracy: Equalization: Analysis Mode:

Test Stimulus Levels at 1m:

IEC/EN 61669:2001:

Pressure Method User Selectable 1/3, 1/6, 1/9, 1/12,

1/24, 1/48 Octave Bands

ANSI \$3.46-1997 Test Available Real Far Unaided Response Real Far

 \pm 3dB SPL

Unaided Gain, Real Ear Insertion Gain, Real Ear Occluded Response, Real Ear Occluded Gain, Real Ear Aided Response,

Real Ear Aided Gain

Other Test Available: Live Speech Mapping™ with Peaks

and LTAS analysis; Real Ear to Coupler Difference, Occlusion Effect, Percentile

Analysis

Prescription Methods: NAL-RP, 1/3 Gain, 1/2 Gain, Berger, Pogo

1, Pogo 2, FIG6, DSL m[I/O], NAL-NL1,

NAL-NL2

Probe Monitoring: Available with Operator Headset

REM EXTERNAL CONNECTIONS

Power connection: USB 2.0 input 5.0 Volt Bus USB 2.0 input: Standard USB "B" socket

Line-Output jack

(REM or Audiometry Speakers): 3.5mm Stereo Jack

Speaker Output

(Internal Amplifier) (2): 3.81mm Pluggable Spring Clamp

Probe Microphones inputs (2): 8 pin Mini-DIN

Operator Headset Jack

(REM or Audiometry): 3.5mm Stereo Jack
Patient Headset Jack (Client): 3.5mm Stereo Jack
Power Jack: 2.1mm X 5.5mm

HEARING LOSS SIMULATOR AND HEARING AID SIMULATOR

Software based sound equalization with available Live Speech Mapping functionality. Frequency Range 125Hz - 8000 Hz, 13 Band Equalizer

AUDIOMETRY

Channels:

Masking Signals:

Standards: Clinical Audiometer as per ANSI S3.6-

2010 Type 2 AE (IEC 60645-1 & 2), Tone Audiometry, Speech Audiometry

Two channels

Outputs: IP30 Insert Earphones, EAR 3A® Insert

Earphones or TDH 39 Headphones (DD45), B71 Bone Conductor, Free Field-Line Level Output or Internal Amplifier

Tone Stimuli: Pure Tone, Warble Tone, Continuous or

Pulsed, Warble modulation frequency and Pulse period are user adjustable. Tone Audiometry: Narrow Band Noise

(default), Speech Weighted Noise, White Noise. Speech Audiometry: Speech Weighted Noise (default), White Noise, External Recorded (opposite channel). Frequency Range

USB Power only: Air: 125Hz – 8000Hz (limited 8000Hz to 12500Hz available) Bone: 250Hz –

8000Hz

Sound Field: 125Hz – 8000Hz (Line Level)

Acoustic Distortion: < 1.0% at 500 Hz, 100dB SPL **Noise Floor:** < -10dB HL from 125 Hz - 8000 Hz

(12500 Hz)

Attenuation: 1dB or 5dB steps, user selectable

Minimum / Maximum Output: -10 dB to 120 dB HL at 1 KHz - Air (1/4

inch mono jacks), -10 dB to 75 dB HL at 1 KHz — Bone (¼ inch mono jack)

Free Field Output: Frequency Range 125-8,000 Hz,

Dynamic Range 60-90+ dB SPL at 1 meter distance, (Using 50 watt stereo amplifier with 89 dB sensitivity

speakers)

Speech Input: Microphone (3.5 mm stereo jacks)

I/O Jacks - 3.5 mm: Operator Headphones (output shared

Operator Headphones (output shared with REM). Operator Talk Forward Micro-

phone, Patient Talk Back Microphone,
Free Field (Line Out shared with REM)

Left Air Conduction, Right Air

Conduction, Bone Conduction, Patient

Response Switch

POWER (FOR BOTH REM AND AUDIOMETRY)

USB 2.0 Input: 5.0 Volt Bus
Max Power Consumption: Less than 500 mA at 5.0 volts

Power Supply

I/O Jacks - 1/4":

Internal Speaker Amp: 15V DC, 2A

Optional Powered Speakers: 120V, 60 Hz or 100V – 240V, 50/60 Hz

available

Dimensions (L x W x H): Approx 8" x 5" x 1.25" (L x W x H)

Approx. 20 cm x 12 cm x 3 cm (L x W x H)

Net Weight: < 2 lbs, < 1kg

