INSTALLATION MANUAL

AN Speech⁺





Contents

Getting to Know Your AVANT™ REM Speech ⁺	4
Software Installation	5
Driver Installation	7
Limited Warranty	11



1200 Starkey Rd., #105, Largo FL 33771 Toll Free: (888) 392-1234 • (727) 584-9600 Fax: (727) 584-9602 • Email: medrx@medrx-usa.com

MedRx's Authorized Representative in Europe

(Regulatory affairs only)
Emergo Europe, Molenstraat 15
2513 BH The Hague, The Netherlands
Tel: (31) (0) 70 345-8570 • Fax: (31) (0) 70 346-7299

Getting to Know Your AVANT REM Speech⁺

The AVANT REM Speech⁺ represents a new era of precision in-situ verification for your office. Compact yet rugged, this PC-Based system is USB powered and supports ANSI and IEC Real Ear tests. The software includes targets for **DSL i/o** 5.0 and **NAL-NL-1**. A unique feature of the REM Speech⁺ is simultaneous, binaural Live Speech Mapping, MedRx's in-situ method for getting the fitting right the *first* time, *every* time. The following section of this manual will familiarize you with the physical features and accessories of the REM Speech⁺ system.





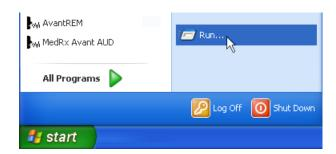
C € 0086

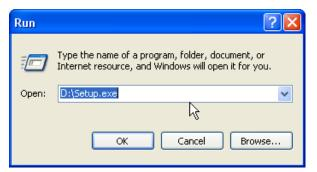
Front View

Rear View

Software Installation

Do Not Plug in the AVANT REM Speech⁺ USB Cable yet!

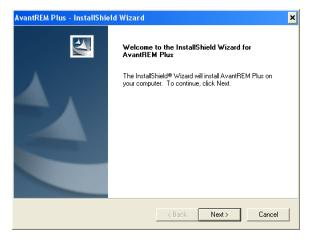




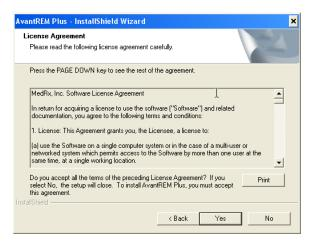
- Insert the AVANT REM Speech⁺ CD-ROM into the CD drive. Wait until the Setup program starts.
 - If the Setup program does not automatically start, click:
 - Start.
 - Run.
 - Type D:\Setup.exe in the window where 'D' is the drive letter assigned to the CD ROM drive on your computer.



On the Setup screen, choose Install AVANT REM Plus.



- This is the Welcome screen.
 - To continue, Click Next.



AvantREM Plus - InstallShield Wizard

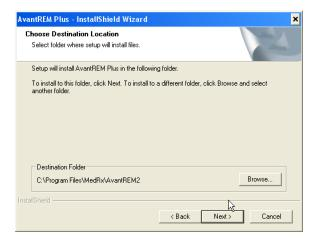
Localization Options

Select Language/Country:

© English (United States)
© English (United Kingdom)
© English (Australia)
© English (Europe)
© French (France)

InstallShield

C Back Next > Cancel



Read the Software License
 Agreement. This important document
 defines the acceptable usage of the
 REM Speech[†] software.

After reading the Agreement, click Yes.

 Select the language you want to use on this screen using the radio buttons.

Click Next.

- This screen indicates the location of the program files. The default location is recommended for most users; however, this location can be changed if necessary.
 - To continue with the default settings, click Next.
 - To change the location of the files (advanced users or system administrators only) click Browse.
 - To continue, click Next.
 - To make changes, click Back.



- When the installation is complete,
 - Click Finish.

Driver Installation

Connect the USB cable from the AVANT REM Speech⁺ to your computer as shown below.



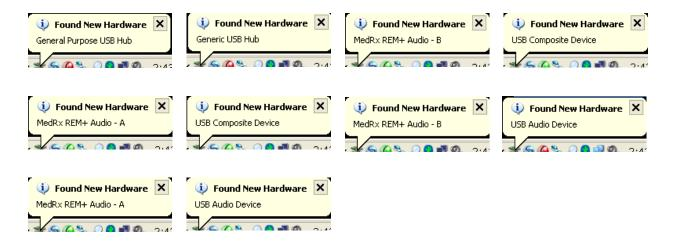


IMPORTANT – PLEASE READ <u>BEFORE</u> PLUGGING USB CABLE INTO YOUR COMPUTER

Your AVANT REM Speech⁺ is powered by a USB cable connection to your computer.

<u>Do not plug the USB cable into a separate multi-port USB HUB.</u> The AVANT REM Speech⁺ must be plugged into a USB port located on your computer, not a hub.

Wait for the system to copy and install default drivers. During this process, you will see the following prompts in your system tray (lower right corner of the screen).







- **1.** After the default drivers have been installed.
 - Click Install Drivers.

- 2. When this screen appears,
 - Click Install Device-A.



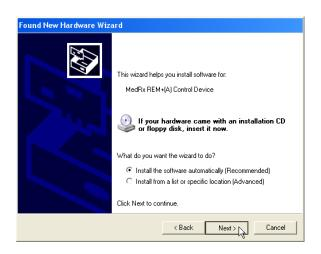




- 3. When this screen appears,
 - Click OK.

- 4. When the driver signature check screen appears,
 - Click 'Continue Anyway'.

- 5. When this window appears,
 - Select "No, not this time".
 - Click Next.







- 6. When this screen appears,
 - Select "Install the software automatically (recommended)".
 - Click Next.

- 7. When the driver installation is complete, this screen will appear.
 - Click Finish.

- 8. Click Install Device-B.
 - Repeat steps 2 through 7 above for Device B.

9. Exit the Setup screen when the driver installation is finished.

Congratulations

Your AVANT REM Speech⁺ system is now set up and ready to use to verify your hearing instrument fittings. Please consult the AVANT REM Speech⁺ User Manual and the Interactive Help within the software for instructions and procedures. The Training Manual is available in PDF format on CD and on our website at medrx-usa.com in our download section.

Limited Warranty

MedRx, Inc. warrants the AVANT REM Speech⁺ System to be free from defects in material and workmanship for one year from the time of purchase. If this system fails to perform as specified during this period, the purchaser is responsible for calling MedRx at (888) 392-1234. The company's representative will advise the owner to either return specific components or the entire system to:

MedRx, Inc.

1200 Starkey Road #105 Largo, FL 33771

MedRx will repair or replace any defective parts, fully test the system and/or components and ship the system promptly back to the owner. There is no cost for this warranty service, provided the system is one year old or less and has not been misused, abused or damaged. Such damage includes, but is not limited to, dropping, exposure to excessive heat greater than 100°F and water/liquid damage.

Repair or replacement of the system as provided under this warranty is the sole and exclusive remedy of the purchaser. MedRx shall not be liable for any consequential or incidental damages, or for breach of any express or implied warranty. Except to the extent of applicable law, any implied warranty, merchantability or fitness of this product is limited to the duration of this warranty.

MedRx will, at its discretion, service and repair out of warranty components at the purchaser's request, charging for parts and labor as necessary.

The limited warranty is deemed void if software or hardware is installed on the AVANT REM Speech⁺ which is not pre-approved by MedRx, Inc. Approved software includes NOAH[™] and HIMSA approved hearing aid manufacturer programming modules for fitting hearing aids.

MedRx, Inc is not responsible for problems resulting from installation of unapproved software or hardware. In the event of unapproved software or hardware installed on the system causing a conflict with the AVANT REM Speech⁺ functions, MedRx will service the problem for a fee to be determined at the time of service.

Consult your MedRx Technical support member for other alternatives for back up.



www.medrx-usa.com

1200 Starkey Rd., #105, Largo FL 33771
Toll Free: (888) 392-1234 • (727) 584-9600
av: (727) 584-9602 • Email: medry@medry-usa.com

Fax: (727) 584-9602 • Email: medrx@medrx-usa.com

MedRx's Authorized Representative in Europe

(Regulatory affairs only)
Emergo Europe, Molenstraat 15
2513 BH The Hague, The Netherlands

Tel: (31) (0) 70 345-8570 • Fax: (31) (0) 70 346-7299